# Dividend Growth Portfolio (GBP)

December 2019



## Strategy & Objective

The Dividend Growth Portfolio is a diversified portfolio (not a fund) of global equities, which we believe to be well positioned to outperform the wider equity market over the longer term. The portfolio has a bias towards developed market, large capitalisation stocks.

## Portfolio Performance (GBP)<sup>1,2</sup>

		Annualised					
Return (%)	S. Inception	5 Years	3 Years	1 Year	3 Month	1 Month	YTD
Dividend Growth Portfolio	14.0	13.9	8.8	22.9	2.9	1.3	22.9
MSCI World	13.7	12.3	9.9	22.7	0.6	0.4	22.7
Relative	0.3	1.6	-1.1	0.2	2.3	0.9	0.2

Risk (%)	Largest Drawdown	Volatility (Annualised)
Dividend Growth Portfolio	11.9	11.3
MSCI World	16.2	12.2

#### **Market Commentary**

December provided some relief for investors as significant political risks in the UK and between the US and China were avoided. All major equity indices made gains over the month, with the FTSE 100, the S&P 500 and the Euro STOXX 50 all up 2.8%, 3% and 1.2% respectively. US President Donald Trump announced that he plans to sign a 'phase one' trade deal with China on 15 January, which meant that the 15% tariff increases due on 15 December would not be imposed. In the UK, the Conservative Party won a commanding majority in the House of Commons which will allow Boris Johnson to push through a Brexit withdrawal agreement with the EU. Sterling ended the month up 2.6% against the US dollar and up 0.6% against the euro. The yield on UK, US and German 10-year bonds increased by 0.13%, 0.14%, 0.18% respectively.

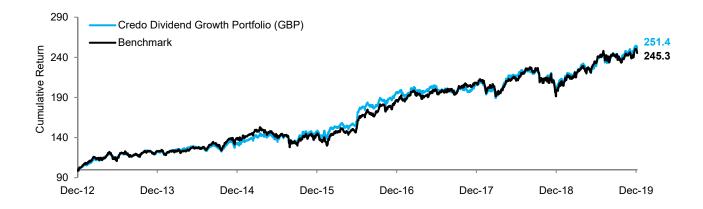
## Key Contributors to Return

Las Vegas Sands' shares increased by 10.9% after reports of several supportive policies to be implemented in Macau, which are expected to lower uncertainty and improve the economic prospects of the region. Imperial Brands' shares increased by 9.7% after the US regulator exempted certain tobacco products from a list of banned flavours.

#### **Key Detractors from Return**

Crown Resorts' shares declined by 7.0% after VIP performance in Macau declined by double-digits, with the Australian VIP market known to be correlated with trends in Asia. BP's shares declined by 1.8%, trailing the oil price weakness on concerns of slowing global demand and oversupply.

## Performance Since Inception (28/12/2012)<sup>2</sup>



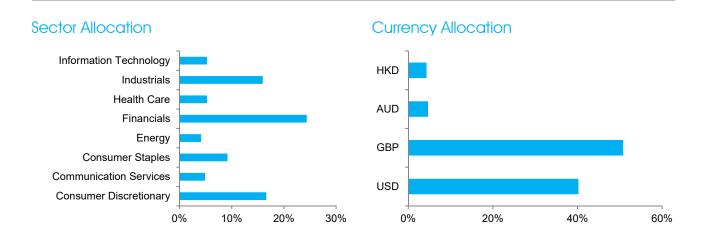
# Dividend Growth Portfolio (GBP)

December 2019



## Sample Portfolio Statistics<sup>2</sup>

	Current Price	Trailing 12 Month P/E	12 Month Forward P/E	Dividend Yield
GlaxoSmithKline plc	1779p	15.1x	14.5x	4.5%
Microsoft Corp	\$157.7	31.2x	27.5x	1.3%
Verizon Communications Inc	\$61.4	11.9x	12.4x	4.0%
Total Portfolio Average		18.6x	15.2x	3.9%
MSCI World		20.6x	17.0x	2.4%



#### Investment Philosophy

Credo's investment philosophy is based on the following tenets:

- We believe that wealth is best created and preserved through patient and disciplined investing, with a focus on the long term
- We follow a value-based approach to investing
- We seek to invest in high quality companies that are attractively priced relative to their future business prospects
- We believe that the market's short-term focus creates opportunities for those willing to concentrate on underlying business performance
- We view risk as permanent losses of capital and not in terms of short-term volatility

#### Important Notice

This document has been created for information purposes only and has been compiled from sources believed to be reliable. None of Credo, its directors, officers or employees accepts liability for any loss arising from the use hereof or reliance hereon or for any act or omission by any such person, or makes any representations as to its accuracy and completeness. This document does not constitute an offer or solicitation to invest, it is not advice or a personal recommendation nor does it take into account the particular investment objectives, financial situation or needs of individual clients and if you are interested in any of the information contained herein, it is recommended that you seek advice concerning suitability from your investment advisor. Investors are warned that past performance is not necessarily a guide to future performance, income is not guaranteed, share prices may go up or down and you may not get back the original capital invested. The value of your investment may also rise or fall due to changes in tax rates and rates of exchange if different to the currency in which you measure your wealth. Credo Capital Limited is authorised and regulated by the Financial Conduct Authority and is an Authorised Financial Services Provider; FSP No: 9757.

- (1) Performance figures are based on a notional portfolio, denominated in pound sterling, designed to track the holdings of the Credo Dividend Growth Portfolio. Portfolio incorporates all additions and removals, rebalancing all holding to a 5% weighting in the process. Portfolio may not be fully invested at a point in time and therefore can hold a portion of assets in cash, which is assumed to be held in the relevant reporting currency of the portfolio. Portfolio and Benchmark performance is calculated before any fees and includes reinvested dividends net of withholding tax.
- (2) Source: Bloomberg pricing as of 31/12/2019 close. All portfolio performance is calculated using Bloomberg PORT, rounded to 1 decimal place.

## Dividend Growth Portfolio (USD)

December 2019



## Strategy & Objective

The Dividend Growth Portfolio is a diversified portfolio (not a fund) of global equities, which we believe to be well positioned to outperform the wider equity market over the longer term. The portfolio has a bias towards developed market, large capitalisation stocks.

## Portfolio Performance (USD)<sup>1,2</sup>

		Annualised					
Return (%)	S. Inception	5 Years	3 Years	1 Year	3 Month	1 Month	YTD
Dividend Growth Portfolio	11.0	10.3	11.3	27.1	9.8	3.5	27.1
MSCI World	10.6	8.7	12.6	27.7	8.6	3.0	27.7
Relative	0.4	1.6	-1.3	-0.6	1.2	0.5	-0.6

Risk (%)	Largest Drawdown	Volatility (Annualised)
Dividend Growth Portfolio	14.3	11.0
MSCI World	18.7	10.9

#### **Market Commentary**

December provided some relief for investors as significant political risks in the UK and between the US and China were avoided. All major equity indices made gains over the month, with the FTSE 100, the S&P 500 and the Euro STOXX 50 all up 2.8%, 3% and 1.2% respectively. US President Donald Trump announced that he plans to sign a 'phase one' trade deal with China on 15 January, which meant that the 15% tariff increases due on 15 December would not be imposed. In the UK, the Conservative Party won a commanding majority in the House of Commons which will allow Boris Johnson to push through a Brexit withdrawal agreement with the EU. Sterling ended the month up 2.6% against the US dollar and up 0.6% against the euro. The yield on UK, US and German 10-year bonds increased by 0.13%, 0.14%, 0.18% respectively.

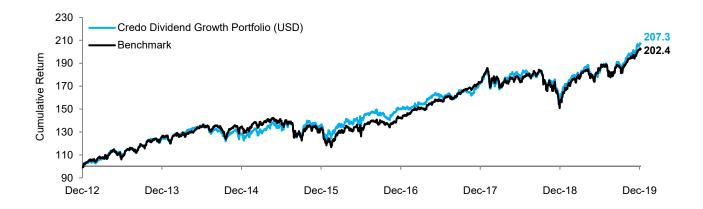
#### **Key Contributors to Return**

Las Vegas Sands' shares increased by 10.9% after reports of several supportive policies to be implemented in Macau, which are expected to lower uncertainty and improve the economic prospects of the region. Imperial Brands' shares increased by 9.7% after the US regulator exempted certain tobacco products from a list of banned flavours

#### **Key Detractors from Return**

Crown Resorts' shares declined by 7.0% after VIP performance in Macau declined by double-digits, with the Australian VIP market known to be correlated with trends in Asia. BP's shares declined by 1.8%, trailing the oil price weakness on concerns of slowing global demand and oversupply.

## Performance Since Inception (28/12/2012)<sup>2</sup>



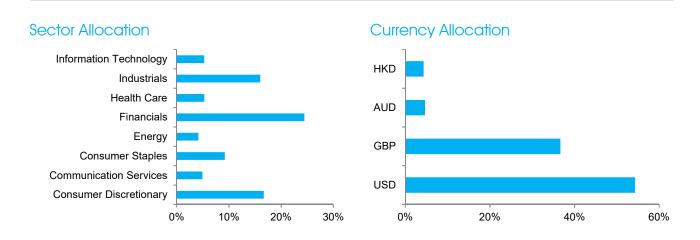
# Dividend Growth Portfolio (USD)

December 2019



## Sample Portfolio Statistics<sup>2</sup>

	Current Price	Trailing 12 Month P/E	12 Month Forward P/E	Dividend Yield
GlaxoSmithKline plc	1779p	15.1x	14.5x	4.5%
Microsoft Corp	\$157.7	31.2x	27.5x	1.3%
Verizon Communications Inc	\$61.4	11.9x	12.4x	4.0%
Total Portfolio Average		18.4x	15.1x	3.9%
MSCI World		20.6x	17.0x	2.4%



#### Investment Philosophy

Credo's investment philosophy is based on the following tenets:

- We believe that wealth is best created and preserved through patient and disciplined investing, with a focus on the long term
- We follow a value-based approach to investing
- We seek to invest in high quality companies that are attractively priced relative to their future business prospects
- We believe that the market's short-term focus creates opportunities for those willing to concentrate on underlying business performance
- We view risk as permanent losses of capital and not in terms of short-term volatility

#### Important Notice

This document has been created for information purposes only and has been compiled from sources believed to be reliable. None of Credo, its directors, officers or employees accepts liability for any loss arising from the use hereof or reliance hereon or for any act or omission by any such person, or makes any representations as to its accuracy and completeness. This document does not constitute an offer or solicitation to invest, it is not advice or a personal recommendation nor does it take into account the particular investment objectives, financial situation or needs of individual clients and if you are interested in any of the information contained herein, it is recommended that you seek advice concerning suitability from your investment advisor. Investors are warned that past performance is not necessarily a guide to future performance, income is not guaranteed, share prices may go up or down and you may not get back the original capital invested. The value of your investment may also rise or fall due to changes in tax rates and rates of exchange if different to the currency in which you measure your wealth. Credo Capital Limited is authorised and regulated by the Financial Conduct Authority and is an Authorised Financial Services Provider; FSP No: 9757.

- (1) Performance figures are based on a notional portfolio, denominated in US dollar, designed to track the holdings of the Credo Dividend Growth Portfolio. Portfolio incorporates all additions and removals, rebalancing all holding to a 5% weighting in the process. Portfolio may not be fully invested at a point in time and therefore can hold a portion of assets in cash, which is assumed to be held in the relevant reporting currency of the portfolio. Portfolio and Benchmark performance is calculated before any fees and includes reinvested dividends net of withholding tax.
- (2) Source: Bloomberg pricing as of 31/12/2019 close. All portfolio performance is calculated using Bloomberg PORT, rounded to 1 decimal place.