Strategy & Objective

The Dividend Growth Portfolio is a diversified portfolio (not a fund) of global equities, which we believe to be well positioned to outperform the wider equity market over the longer term. The portfolio has a bias towards developed market, large capitalisation stocks.

Portfolio Performance (GBP)^{1,2}

		Annualised					
Return (%)	S. Inception	5 Years	3 Years	1 Year	3 Month	1 Month	YTD
Dividend Growth Portfolio	13.6	12.9	9.0	16.9	2.2	-1.7	-1.7
MSCI World	13.5	11.9	9.7	17.1	3.2	-0.1	-0.1
Relative	0.1	1.0	-0.7	-0.2	-1.0	-1.6	-1.6

Risk (%)	Largest Drawdown	Volatility (Annualised)	
Dividend Growth Portfolio	11.9	11.3	
MSCI World	16.2	12.2	

Market Commentary

Equity markets had an optimistic start to the new year with US President Donald Trump signing a phase one trade deal with China. However, this optimism waned as fears mounted over the outbreak of the coronavirus in Wuhan, China. Asian and European equity markets made significant losses with the Hang Seng, FTSE 100 and Euro STOXX 500 all down 6.7%, 3.4% and 2.6% respectively. Facing the prospect of a weaker global economy due to the coronavirus outbreak, Brent Crude oil was down 12.6% over the month. Safe haven assets performed well over the month with Gold up 4% and the US dollar and Japanese yen both appreciating against pound sterling. Yields on US, UK and German 10-year government bonds fell by 0.41, 0.30 and 0.25 basis points respectively. As an aside, the UK officially exited the EU on 31 January and will aim to negotiate a free trade deal with the EU within the 11-month transition period ending 31 December 2020.

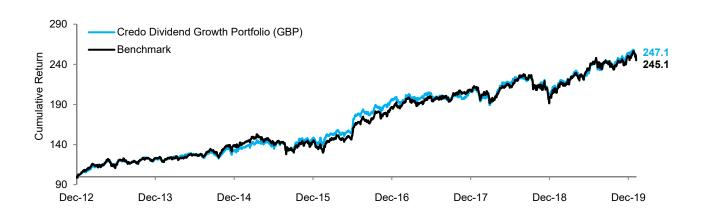
Key Contributors to Return

Microsoft's shares increased by 8.0% after the company delivered better than expected quarterly results, projecting continued double-digit revenue growth in 2020. Imperial Brands' shares increased by 4.4%, continuing the positive trend from the previous month after the US regulator imposed less severe sanctions on the industry than what was expected.

Key Detractors from Return

Wells Fargo's shares declined by 12.8% after the company reported a disappointing first set of results under the new CEO, reflecting higher than expected costs weighed further by an unfavourable low rate environment. Las Vegas Sands' shares declined by 8.4% along with shares of other casino operators with exposure to Macau, amid travel bans and increased concern over the spread of the coronavirus.

Performance Since Inception (28/12/2012)²



Dividend Growth Portfolio (GBP) January 2020



60%

Sample Portfolio Statistics²

	Current Price	Trailing 12 Month P/E	12 Month Forward P/E	Dividend Yield
GlaxoSmithKline plc	1784p	15.1x	14.9x	4.5%
PepsiCo Inc	\$142	25.7x	23.7x	2.7%
Wells Fargo & Co	\$46.9	11.5x	11.4x	4.3%
Total Portfolio Average		18.1x	14.7x	3.9%
MSCI World		20.4x	16.8x	2.4%

Currency Allocation

Information Technology HKD Industrials Health Care AUD Financials Energy GBP **Consumer Staples Communication Services** USD **Consumer Discretionary** 0% 10% 20% 30% 0% 20% 40%

Sector Allocation

Investment Philosophy

Credo's investment philosophy is based on the following tenets:

- · We believe that wealth is best created and preserved through patient and disciplined investing, with a focus on the long term
- We follow a value-based approach to investing
- · We seek to invest in high quality companies that are attractively priced relative to their future business prospects
- · We believe that the market's short-term focus creates opportunities for those willing to concentrate on underlying business performance
- · We view risk as permanent losses of capital and not in terms of short-term volatility

Important Notice

This document has been created for information purposes only and has been compiled from sources believed to be reliable. None of Credo, its directors, officers or employees accepts liability for any loss arising from the use hereof or reliance hereon or for any act or omission by any such person, or makes any representations as to its accuracy and completeness. This document does not constitute an offer or solicitation to invest, it is not advice or a personal recommendation nor does it take into account the particular investment objectives, financial situation or needs of individual clients and if you are interested in any of the information contained herein, it is recommended that you seek advice concerning suitability from your investment advisor. Investors are warned that past performance is not necessarily a guide to future performance, income is not guaranteed, share prices may go up or down and you may not get back the original capital invested. The value of your investment may also rise or fall due to changes in tax rates and rates of exchange if different to the currency in which you measure your wealth. Credo Capital Limited is authorised and regulated by the Financial Conduct Authority and is an Authorised Financial Services Provider; FSP No: 9757.

- (1) Performance figures are based on a notional portfolio, denominated in pound sterling, designed to track the holdings of the Credo Dividend Growth Portfolio. Portfolio incorporates all additions and removals, rebalancing all holding to a 5% weighting in the process. Portfolio may not be fully invested at a point in time and therefore can hold a portion of assets in cash, which is assumed to be held in the relevant reporting currency of the portfolio. Portfolio and Benchmark performance is calculated before any fees and includes reinvested dividends net of withholding tax.
- (2) Source: Bloomberg pricing as of 31/01/2020 close. All portfolio performance is calculated using Bloomberg PORT, rounded to 1 decimal place.

Dividend Growth Portfolio (USD) January 2020

Strategy & Objective

The Dividend Growth Portfolio is a diversified portfolio (not a fund) of global equities, which we believe to be well positioned to outperform the wider equity market over the longer term. The portfolio has a bias towards developed market, large capitalisation stocks.

Portfolio Performance (USD)^{1,2}

		Annualised					
Return (%)	S. Inception	5 Years	3 Years	1 Year	3 Month	1 Month	YTD
Dividend Growth Portfolio	10.5	10.1	10.6	17.2	3.9	-2.2	-2.2
MSCI World	10.4	9.0	11.5	17.7	5.2	-0.6	-0.6
Relative	0.1	1.1	-0.9	-0.5	-1.3	-1.6	-1.6
Risk (%)		Largest Drawdown			Volatility (Ar	nnualised)	

Risk (%)	Largest Drawdown	Volatility (Annualised)	
Dividend Growth Portfolio	14.3	11.0	
MSCI World	18.7	10.9	

Market Commentary

Equity markets had an optimistic start to the new year with US President Donald Trump signing a phase one trade deal with China. However, this optimism waned as fears mounted over the outbreak of the coronavirus in Wuhan, China. Asian and European equity markets made significant losses with the Hang Seng, FTSE 100 and Euro STOXX 500 all down 6.7%, 3.4% and 2.6% respectively. Facing the prospect of a weaker global economy due to the coronavirus outbreak, Brent Crude oil was down 12.6% over the month. Safe haven assets performed well over the month with Gold up 4% and the US dollar and Japanese yen both appreciating against pound sterling. Yields on US, UK and German 10-year government bonds fell by 0.41, 0.30 and 0.25 basis points respectively. As an aside, the UK officially exited the EU on 31 January and will aim to negotiate a free trade deal with the EU within the 11-month transition period ending 31 December 2020.

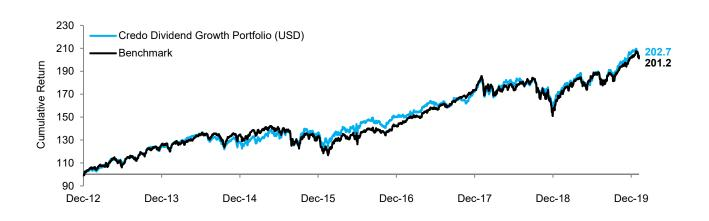
Key Contributors to Return

Microsoft's shares increased by 8.0% after the company delivered better than expected quarterly results, projecting continued double-digit revenue growth in 2020. Imperial Brands' shares increased by 4.4%, continuing the positive trend from the previous month after the US regulator imposed less severe sanctions on the industry than what was expected.

Key Detractors from Return

Wells Fargo's shares declined by 12.8% after the company reported a disappointing first set of results under the new CEO, reflecting higher than expected costs weighed further by an unfavourable low rate environment. Las Vegas Sands' shares declined by 8.4% along with shares of other casino operators with exposure to Macau, amid travel bans and increased concern over the spread of the coronavirus.

Performance Since Inception (28/12/2012)²

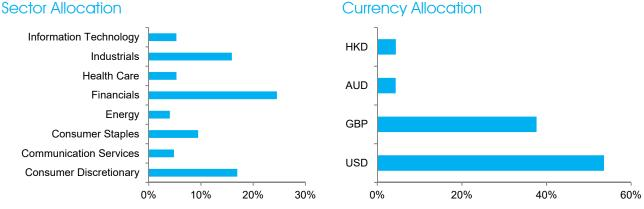


Dividend Growth Portfolio (USD) January 2020



Sample Portfolio Statistics²

	Current Price	Trailing 12 Month P/E	12 Month Forward P/E	Dividend Yield
GlaxoSmithKline plc	1784p	15.1x	14.9x	4.5%
PepsiCo Inc	\$142	25.7x	23.7x	2.7%
Wells Fargo & Co	\$46.9	11.5x	11.4x	4.3%
Total Portfolio Average		18.1x	14.6x	3.9%
MSCI World		20.4x	16.8x	2.4%



Investment Philosophy

Credo's investment philosophy is based on the following tenets:

- · We believe that wealth is best created and preserved through patient and disciplined investing, with a focus on the long term
- We follow a value-based approach to investing
- · We seek to invest in high quality companies that are attractively priced relative to their future business prospects
- · We believe that the market's short-term focus creates opportunities for those willing to concentrate on underlying business performance
- · We view risk as permanent losses of capital and not in terms of short-term volatility

Important Notice

This document has been created for information purposes only and has been compiled from sources believed to be reliable. None of Credo, its directors, officers or employees accepts liability for any loss arising from the use hereof or reliance hereon or for any act or omission by any such person, or makes any representations as to its accuracy and completeness. This document does not constitute an offer or solicitation to invest, it is not advice or a personal recommendation nor does it take into account the particular investment objectives, financial situation or needs of individual clients and if you are interested in any of the information contained herein, it is recommended that you seek advice concerning suitability from your investment advisor. Investors are warned that past performance is not necessarily a quide to future performance, income is not quaranteed, share prices may go up or down and you may not get back the original capital invested. The value of your investment may also rise or fall due to changes in tax rates and rates of exchange if different to the currency in which you measure your wealth. Credo Capital Limited is authorised and regulated by the Financial Conduct Authority and is an Authorised Financial Services Provider; FSP No: 9757.

- (1) Performance figures are based on a notional portfolio, denominated in US dollar, designed to track the holdings of the Credo Dividend Growth Portfolio. Portfolio incorporates all additions and removals, rebalancing all holding to a 5% weighting in the process. Portfolio may not be fully invested at a point in time and therefore can hold a portion of assets in cash, which is assumed to be held in the relevant reporting currency of the portfolio. Portfolio and Benchmark performance is calculated before any fees and includes reinvested dividends net of withholding tax.
- (2) Source: Bloomberg pricing as of 31/01/2020 close. All portfolio performance is calculated using Bloomberg PORT, rounded to 1 decimal place.