

Strategy & Objective

The Credo Multi-Asset Portfolios provide investors with diversified exposure to global assets through mutual funds and ETFs. The portfolios apply Credo's value orientated investment philosophy across asset classes with the aim of providing long term exposure to both traditional and alternative assets. The 70/30 portfolio has a strategic asset allocation consisting of 70% in equities and 30% in all other asset classes – the actual portfolio allocation at any point in time will reflect tactical positioning based on prevailing investment opportunities.

Portfolio Performance (GBP)¹

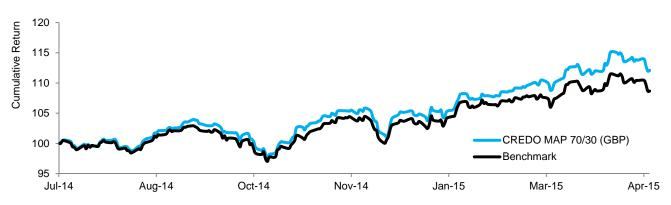
	Jan	Feb	Mar	Apr	May	Jun	Jul	Aug	Sep	Oct	Nov	Dec	YTD
2015	2.5%	2.2%	1.6%	0.6%		•		-					7.1%
2014							0.0%	2.6%	-0.8%	0.9%	2.8%	-0.8%	4.6%

Cumulative Total Return	Since Inception
Credo Multi-Asset – 70/30	12.1%
Benchmark ²	8.7%
Annualised Volatility ³	Since Inception
Credo Multi-Asset – 70/30	7.5%
Benchmark ²	7.6%

Market Commentary

Despite escalating rhetoric surrounding a Greek default, European yields have continued to fall. German Bund yields are negative out to the 9-year maturity, and the 10-year Bund is currently testing the zero threshold. However, positive first quarter earnings results have provided ample distraction from the unfolding Greek drama. According to data compiled by Thomson Reuters, 61% of European companies have met or exceeded earnings expectations. Economic data releases, however, have remained mixed, though industrial activity in Germany and the peripheral Eurozone countries has continued to accelerate. In the US, underwhelming economic data, including a third successive week of increasing jobless claims, were overlooked by markets as earnings results have been particularly strong. In a move designed to ease credit conditions and stimulate the Chinese economy, the People's Bank of China cut the reserve ratio requirement by one percentage point. In spite of this, the manufacturing purchasing managers' index fell to 49.2, indicating continued contraction.

Performance Since Inception (GBP)⁴

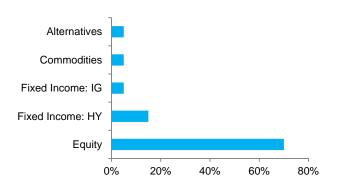




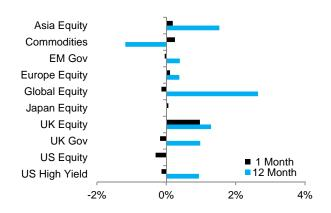
Top 5 Holdings

	Weight (%)
iShares FTSE 100	20.5%
Vanguard FTSE 250	10.2%
DB X-trackers S&P500 Equal Weight	10.1%
iShares MSCI World	9.8%
iShares \$ High Yield	7.3%
Total	57.9%

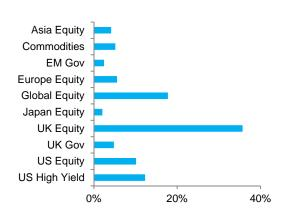
Strategic Asset Allocation



Rolling 12-Month Attribution⁴



Fund Allocation



Important Notice

This document has been created for information purposes only and has been compiled from sources believed to be reliable. None of Credo, its directors, officers or employees accepts liability for any loss arising from the use hereof or reliance hereon or for any act or omission by any such person, or makes any representations as to its accuracy and completeness. This document does not constitute an offer or solicitation to invest, it is not advice or a personal recommendation nor does it take into account the particular investment objectives, financial situation or needs of individual clients and if you are interested in any of the information contained herein, it is recommended that you seek advice concerning suitability from your investment advisor. Investors are warned that past performance is not necessarily a guide to future performance, income is not guaranteed, share prices may go up or down and you may not get back the original capital invested. The value of your investment may also rise or fall due to changes in tax rates and rates of exchange if different to the currency in which you measure your wealth. Credo Capital Plc is authorised and regulated by the Financial Conduct Authority and is an Authorised Financial Services Provider; FSP No: 9757.

⁽¹⁾ Performance figures are based on a notional portfolio, denominated in pound sterling, designed to track the holdings of the Credo Multi-Asset 70/30 Portfolio. Portfolio incorporates all additions and removals. Portfolio may not be fully invested at a point in time and therefore can hold a portion of assets in cash. Performance is calculated before any fees (which can vary depending on the level of service).

⁽²⁾ Benchmark comprised of 35% FTSE All-Share TR, 35% MSCI World NTR, 15% iBoxx GBP Corporates TR, 5% iBoxx GBP Gilts TR, 5% Bloomberg Commodities TR, 5% GBP Cash.

⁽³⁾ Figures represent portfolio volatility, calculated using daily return data, annualised.

⁽⁴⁾ Source: Bloomberg pricing as of 30/04/2015 close.



7.0%

Strategy & Objective

The Credo Multi-Asset Portfolios provide investors with diversified exposure to global assets through mutual funds and ETFs. The portfolios apply Credo's value orientated investment philosophy across asset classes with the aim of providing long term exposure to both traditional and alternative assets. The 70/30 portfolio has a strategic asset allocation consisting of 70% in equities and 30% in all other asset classes – the actual portfolio allocation at any point in time will reflect tactical positioning based on prevailing investment opportunities.

Portfolio Performance (USD)¹

	Jan	Feb	Mar	Apr	May	Jun	Jul	Aug	Sep	Oct	Nov	Dec	YTD
2015	-0.7%	4.0%	-0.7%	2.1%		•	-		•				4.8%
2014							-0.8%	1.2%	-2.7%	0.5%	0.6%	-1.0%	-2.3%

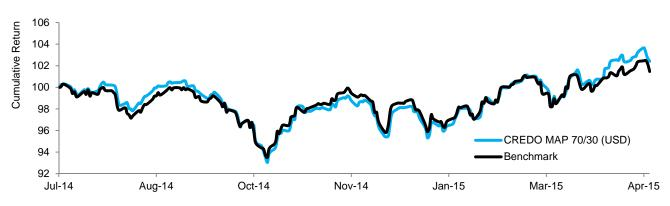
Cumulative Total Return	Since Inception
Credo Multi-Asset – 70/30	2.4%
Benchmark ²	1.5%
Annualised Volatility ³	Since Inception
Credo Multi-Asset – 70/30	6.6%

Market Commentary

Benchmark²

Despite escalating rhetoric surrounding a Greek default, European yields have continued to fall. German Bund yields are negative out to the 9-year maturity, and the 10-year Bund is currently testing the zero threshold. However, positive first quarter earnings results have provided ample distraction from the unfolding Greek drama. According to data compiled by Thomson Reuters, 61% of European companies have met or exceeded earnings expectations. Economic data releases, however, have remained mixed, though industrial activity in Germany and the peripheral Eurozone countries has continued to accelerate. In the US, underwhelming economic data, including a third successive week of increasing jobless claims, were overlooked by markets as earnings results have been particularly strong. In a move designed to ease credit conditions and stimulate the Chinese economy, the People's Bank of China cut the reserve ratio requirement by one percentage point. In spite of this, the manufacturing purchasing managers' index fell to 49.2, indicating continued contraction.

Performance Since Inception (USD)⁴

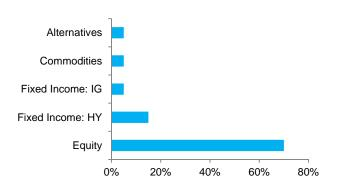




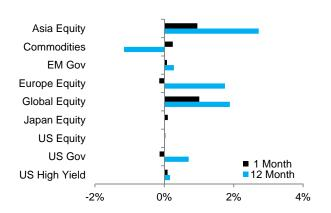
Top 5 Holdings

	Weight (%)
iShares MSCI World	18.0%
DB X-trackers S&P500 Equal Weight	17.7%
Hermes Asia ex Japan	10.7%
UBS MSCI EMU \$ Hedged	10.1%
iShares \$ High Yield	9.9%
Total	66.4%

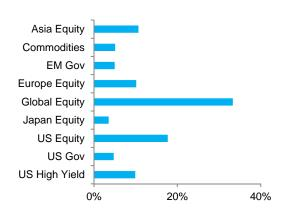
Strategic Asset Allocation



Rolling 12-Month Attribution⁴



Fund Allocation



Important Notice

This document has been created for information purposes only and has been compiled from sources believed to be reliable. None of Credo, its directors, officers or employees accepts liability for any loss arising from the use hereof or reliance hereon or for any act or omission by any such person, or makes any representations as to its accuracy and completeness. This document does not constitute an offer or solicitation to invest, it is not advice or a personal recommendation nor does it take into account the particular investment objectives, financial situation or needs of individual clients and if you are interested in any of the information contained herein, it is recommended that you seek advice concerning suitability from your investment advisor. Investors are warned that past performance is not necessarily a guide to future performance, income is not guaranteed, share prices may go up or down and you may not get back the original capital invested. The value of your investment may also rise or fall due to changes in tax rates and rates of exchange if different to the currency in which you measure your wealth. Credo Capital Plc is authorised and regulated by the Financial Conduct Authority and is an Authorised Financial Services Provider; FSP No: 9757.

⁽¹⁾ Performance figures are based on a notional portfolio, denominated in US dollar, designed to track the holdings of the Credo Multi-Asset 70/30 Portfolio. Portfolio incorporates all additions and removals. Portfolio may not be fully invested at a point in time and therefore can hold a portion of assets in cash. Performance is calculated before any fees (which can vary depending on the level of service).

⁽²⁾ Benchmark comprised of 70% MSCI World NTR, 15% iBoxx USD Corporates TR, 5% iBoxx US Treasuries TR, 5% Bloomberg Commodities TR, 5% USD Cash.

⁽³⁾ Figures represent portfolio volatility, calculated using daily return data, annualised.

⁽⁴⁾ Source: Bloomberg pricing as of 30/04/2015 close.