Conservative Yield Portfolio March 2025



FIXED INCOME PORTFOLIOS

The Credo Fixed Income Portfolios are high conviction portfolios containing a select number of corporate and government bonds across two currencies (GBP & USD) and different risk profiles (Conservative & Enhanced Yield).

These aim to produce an income return in excess of bank rates and are designed to give investors exposure to predominantly international corporate bond markets. Within each currency, the different portfolios target a different risk and return profile. The portfolio utilised will be set in line with an investor's investment objectives with the consideration of any broader, associated portfolios.

These actively managed portfolios are an excellent way for investors to gain exposure to corporate bonds, and these solutions can be utilised as a stand-alone portfolio or as part of a broader asset allocation strategy. Credo's fixed income team has delivered a superior long term track record through rigorous credit analysis.

INVESTMENT STRATEGY

The objective is to deliver surplus returns through stringent credit analysis. Credo has delivered a strong long-term track record through its strategy of buying corporate debt in high quality companies. While cognisant of client requirements and mandate permitting, Credo portfolios are mainly focused on delivering the best risk adjusted returns, backed by empirical research, which can be found in the sweet spot between low quality credits with the highest risk and the top rated bonds with lower returns (typically categorised with a BBB credit rating).

The portfolio is expected to have a low turnover in order to minimise trading costs and so investors should expect to receive the quoted prospective return until the bonds mature (dependent on the corporate going concern and call risk). We will only advocate a switch during the term of the bond if investors are more than compensated for all related costs and for a better risk-adjusted return in an alternative bond, or if there is a significant change in the underlying credit fundamentals.

To increase the yield, mainly in the enhanced yield portfolios, our preference is to move down the capital structure (buying a subordinated bond) in a stronger company as opposed to taking a senior risk in a weaker company.

The portfolios are structured to have a laddered maturity schedule over the investment time horizon. This maturity profile minimises the impact of market timing, enabling the portfolio to regularly reinvest at prevailing interest rates and help facilitate withdrawals as per client requirements.

INVESTMENT PHILOSOPHY

- We believe that wealth is best created and preserved through patient and disciplined investing, with a focus on the long term.
- We view risk as permanent losses of capital and not in terms of short-term volatility.
- We prioritise the avoidance of defaults in fixed income investing, given the asymmetric pay-off profile pertaining to the asset class.
- When adding to portfolio risk in the pursuit of enhancing the overall yield, we prioritise financial strength of each counterparty over the seniority of the debt instruction in question

CHARACTERISTICS

- Invests in a diversified portfolio of high quality corporates and government bonds
- Relatively short timeframe until the bonds' respective maturities with an average timeframe of 2-3 years
- The bonds at the time of investment will have an investment grade credit rating by an external rating agency
- · A significant majority of the portfolio will consist of a senior ranking
- The portfolio aims to take on lower risk in terms of credit and sensitivity to interest rates
- As a result, one expects a relatively low level of volatility



SAMPLE HOLDINGS

Name	Avg Credit Rating	Maturity	Cal	I	Coupon (%)	Running Yield (%)	Price	YTW (%)
UK Treasury Bill	AA	\- Aug	25	-	0.00	0.00	97.9	4.4
Imperial Brands Plc	ВВ	B Sep	26	-	5.50	5.44	101.0	4.7
Heathrow	BBE	B- Mar	28 [Dec 27	2.63	2.82	93.1	5.1
Barclays Plc	BBB	+ Nov	29 1	Nov 28	7.09	6.66	106.4	5.1
National Grid Plc	BBB	+ Sep	31	Jun 31	1.75	2.14	81.9	5.0

60% 50% 40% 30%

1 - 3

3 - 5

5+

SECTOR (%) 17% 8' 8% 8%

■Basic Materials

■ Consumer, Cyclical

■Consumer, Non-cyclical

Financial

8%

Government

■ Industrial

SUMMARY

0 - 1

DURATION

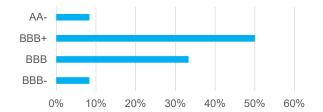
20%

10%

0%

4.9%
4.2%
2.8
BBB+
12

CREDIT RATING



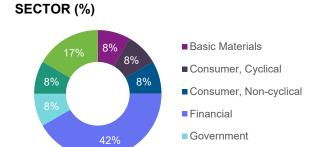




SAMPLE HOLDINGS

Name	Avg Credit Rating	Maturity	Call	Coupon (%)	Running Yield (%)	Price	YTW (%)
US Government Treasury	Bill AA+	Jul-25	-	0.00	0.00	4.1	4.3
Citigroup Inc	BBB+	Mar-26	-	4.60	4.61	99.8	4.8
Morgan Stanley	А	May-27	May-26	1.59	1.66	96.0	4.8
National Grid Plc	BBB	Jun-28	May-28	5.60	5.50	101.9	5.0
Msci Inc	BBB-	Nov-31	-	3.63	4.02	90.1	5.4

DURATION 60% 50% 40% 30% 20% 10% 0% 0 - 1 1 - 3 3 - 5 5+

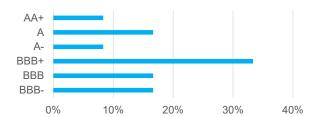


■ Industrial

SUMMARY

Expected Return	4.9%
Expected Income Yield	3.4%
Expected Duration	2.3
Credit Rating	BBB+
Number of Holdings	12

CREDIT RATING



IMPORTANT NOTICE

This document has been created for information purposes only and has been compiled from sources believed to be reliable. None of Credo, its directors, officers or employees accepts liability for any loss arising from the use hereof or reliance hereon or for any act or omission by any such person, or makes any representations as to its accuracy and completeness. This document does not constitute an offer or solicitation to invest, it is not advice or a personal recommendation nor does it take into account the particular investment objectives, financial situation or needs of individual clients and if you are interested in any of the information contained herein, it is recommended that you seek advice concerning suitability from your investment advisor. Investors are warned that past performance is not necessarily a guide to future performance, income is not guaranteed, share prices may go up or down and you may not get back the original capital invested. The value of your investment may also rise or fall due to changes in tax rates and rates of exchange if different to the currency in which you measure your wealth. Credo Capital Limited is authorised and regulated by the Financial Conduct Authority in the United Kingdom, FRN 192204; is an Authorised Financial Services Provider in South Africa; FSP No: 9757 and is a member of the London Stock Exchange.