Multi-Asset Portfolio – 20/80 (GBP)





Strategy & Objective

The Credo Multi-Asset Portfolios provide investors with diversified exposure to global assets through mutual funds and ETFs. The portfolios apply Credo's value orientated investment philosophy across asset classes with the aim of providing long term exposure to both traditional and alternative assets. The 20/80 portfolio has a strategic asset allocation consisting of 20% in equities and 80% in all other asset classes - the actual portfolio allocation at any point in time will reflect tactical positioning based on prevailing investment opportunities.

Portfolio Performance (GBP)¹

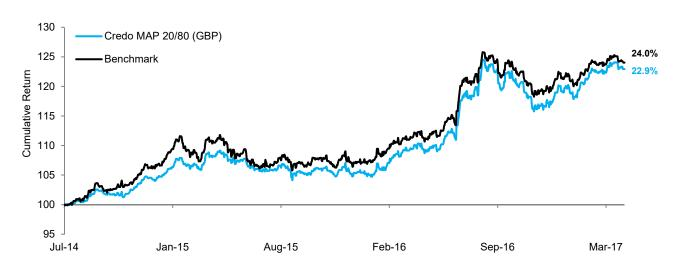
					Annualised
Return (%)	YTD	1 Month	3 Month	1 Year	S. Inception
Multi Asset - 20/80	2.4	-0.3	3.7	12.8	7.6
Benchmark ²	1.5	-0.3	2.8	11.6	7.9
Relative	0.9	0.0	0.9	1.1	-0.3

Risk	Largest Drawdown (%)	Volatility (Annualised %)	Sharpe Ratio
Multi Asset - 20/80	7.0	5.0	1.2
Benchmark ²	6.0	5.4	1.2

Market Commentary

April saw pro-EU candidate Emmanuel Macron finish ahead of the National Front's Marine Le Pen in the first round of the French election. Most developed equity markets rose, with the DJIA, EUROSTOXX 50, and Nikkei 225 finishing up 1.4%, 2.0%, and 1.5% respectively. In the UK, Prime Minister Theresa May announced a surprise snap general election for June 8th, and the FTSE 100 index finished -1.3% down during the period. In fixed income, major government bond yields fell with UK 10-year gilts falling 5bps to 1.09%, German 10-year bunds down 1bps to 0.32% and US 10-year Treasury yields decreasing 11bps to 2.28%.

Performance Since Inception (02/07/2014)⁴

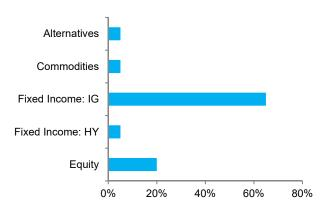




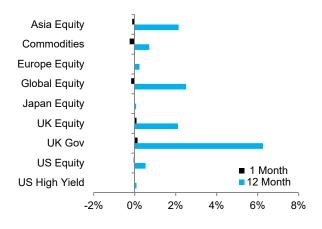
Sample Holdings

	Weight (%)
AQR Global Defensive Equity	1.4%
Dimensional Global Targeted Value	1.5%
DB X-trackers FTSE 100 Equal Weight	4.3%
Hermes Asia ex Japan	5.9%
Ossiam STOXX 600 Equal Weight	0.9%
Total	13.8%

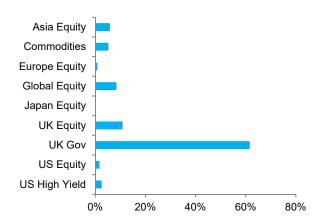
Strategic Asset Allocation



Performance of Underlying Funds⁴



Fund Allocation



Important Notice

This document has been created for information purposes only and has been compiled from sources believed to be reliable. None of Credo, its directors, officers or employees accepts liability for any loss arising from the use hereof or reliance hereon or for any act or omission by any such person, or makes any representations as to its accuracy and completeness. This document does not constitute an offer or solicitation to invest, it is not advice or a personal recommendation nor does it take into account the particular investment objectives, financial situation or needs of individual clients and if you are interested in any of the information contained herein, it is recommended that you seek advice concerning suitability from your investment advisor. Investors are warned that past performance is not necessarily a guide to future performance, income is not guaranteed, share prices may go up or down and you may not get back the original capital invested. The value of your investment may also rise or fall due to changes in tax rates and rates of exchange if different to the currency in which you measure your wealth. Credo Capital plc is authorised and regulated by the Financial Conduct Authority and is an Authorised Financial Services Provider; FSP No: 9757.

⁽¹⁾ Performance figures are based on a notional portfolio, denominated in pound sterling, designed to track the holdings of the Credo Multi-Asset 20/80 Portfolio. Portfolio incorporates all additions and removals. Portfolio may not be fully invested at a point in time and therefore can hold a portion of assets in cash. Performance is calculated before any fees (which can vary depending on the level of service).

⁽²⁾ Benchmark comprised of 10% MSCI UK NTR, 10% MSCI World NTR, 5% iBoxx GBP Corporates TR, 65% iBoxx GBP Gilts TR, 5% Bloomberg Commodities TR, 5% GBP Cash.

⁽³⁾ Figures represent portfolio volatility, calculated using daily return data, annualised.

⁽⁴⁾ Source: Bloomberg pricing as of 30/04/2017 close. All portfolio performance is calculated using Bloomberg PORT.

Multi-Asset Portfolio – 20/80 (USD)





Strategy & Objective

The Credo Multi-Asset Portfolios provide investors with diversified exposure to global assets through mutual funds and ETFs. The portfolios apply Credo's value orientated investment philosophy across asset classes with the aim of providing long term exposure to both traditional and alternative assets. The 20/80 portfolio has a strategic asset allocation consisting of 20% in equities and 80% in all other asset classes – the actual portfolio allocation at any point in time will reflect tactical positioning based on prevailing investment opportunities.

Portfolio Performance (USD)¹

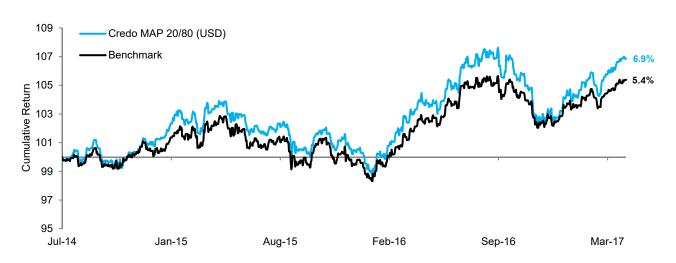
					Annualised
Return (%)	YTD	1 Month	3 Month	1 Year	S. Inception
Multi Asset - 20/80	3.5	0.9	2.5	3.0	2.4
Benchmark ²	2.5	0.7	1.7	2.6	1.9
Relative	1.1	0.2	0.7	0.4	0.5

Risk	Largest Drawdown (%)	Volatility (Annualised %)	Sharpe Ratio
Multi Asset - 20/80	5.0	3.4	0.3
Benchmark ²	4.4	3.1	0.1

Market Commentary

April saw pro-EU candidate Emmanuel Macron finish ahead of the National Front's Marine Le Pen in the first round of the French election. Most developed equity markets rose, with the DJIA, EUROSTOXX 50, and Nikkei 225 finishing up 1.4%, 2.0%, and 1.5% respectively. In the UK, Prime Minister Theresa May announced a surprise snap general election for June 8th, and the FTSE 100 index finished -1.3% down during the period. In fixed income, major government bond yields fell with UK 10-year gilts falling 5bps to 1.09%, German 10-year bunds down 1bps to 0.32% and US 10-year Treasury yields decreasing 11bps to 2.28%.

Performance Since Inception (02/07/2014)⁴

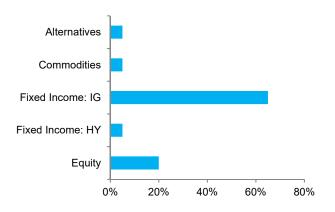




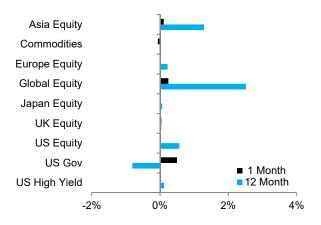
Sample Holdings

	Weight (%)
AQR Global Defensive Equity	2.7%
Dimensional Global Targeted Value	3.1%
DB X-trackers S&P500 Equal Weight	3.5%
Hermes Asia ex Japan	6.2%
iShares MSCI World	11.6%
Total	26.9%

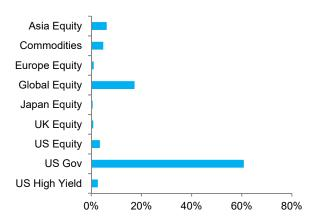
Strategic Asset Allocation



Performance of Underlying Funds⁴



Fund Allocation



Important Notice

This document has been created for information purposes only and has been compiled from sources believed to be reliable. None of Credo, its directors, officers or employees accepts liability for any loss arising from the use hereof or reliance hereon or for any act or omission by any such person, or makes any representations as to its accuracy and completeness. This document does not constitute an offer or solicitation to invest, it is not advice or a personal recommendation nor does it take into account the particular investment objectives, financial situation or needs of individual clients and if you are interested in any of the information contained herein, it is recommended that you seek advice concerning suitability from your investment advisor. Investors are warned that past performance is not necessarily a guide to future performance, income is not guaranteed, share prices may go up or down and you may not get back the original capital invested. The value of your investment may also rise or fall due to changes in tax rates and rates of exchange if different to the currency in which you measure your wealth. Credo Capital plc is authorised and regulated by the Financial Conduct Authority and is an Authorised Financial Services Provider; FSP No: 9757.

⁽¹⁾ Performance figures are based on a notional portfolio, denominated in US dollar, designed to track the holdings of the Credo Multi-Asset 20/80 Portfolio. Portfolio incorporates all additions and removals. Portfolio may not be fully invested at a point in time and therefore can hold a portion of assets in cash. Performance is calculated before any fees (which can vary depending on the level of service).

⁽²⁾ Benchmark comprised of 20% MSCI World NTR, 5% iBoxx USD Corporates TR, 65% iBoxx US Treasuries TR, 5% Bloomberg Commodities TR, 5% USD Cash.

Figures represent portfolio volatility, calculated using daily return data, annualised.

Source: Bloomberg pricing as of 30/04/2017 close. All portfolio performance is calculated using Bloomberg PORT.