### Strategy & Objective

The Credo Multi-Asset Portfolios provide investors with diversified exposure to global assets through mutual funds and ETFs. The portfolios apply Credo's value orientated investment philosophy across asset classes with the aim of providing long term exposure to both traditional and alternative assets. The 20/80 portfolio has a strategic asset allocation consisting of 20% in equities and 80% in all other asset classes – the actual portfolio allocation at any point in time will reflect tactical positioning based on prevailing investment opportunities.

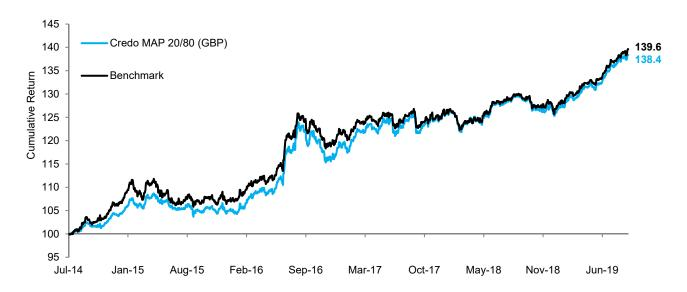
## Portfolio Performance (GBP)<sup>1</sup>

		Annualised					
Return (%)	S. Inception	5 Years	3 Years	1 Year	3 Month	1 Month	YTD
Multi Asset - 20/80	6.5	6.2	4.1	7.0	4.6	0.6	9.8
Benchmark <sup>2</sup>	6.7	6.1	3.8	7.6	4.8	1.1	10.0
Relative	-0.2	0.1	0.3	-0.6	-0.2	-0.5	-0.2

## Market Commentary

Global equity markets performed poorly in August, with the S&P 500, the Euro STOXX 50 and the FTSE 100 all down 1.6%, 1.1% and 4.1% respectively. Renewed escalation of trade tensions prompted profit-taking in global equity markets as investors turned to safe-haven assets. Global bond yields continued to fall, as the yield on UK and German 10-year bonds decreased by 13 and 26 points respectively, while the yield on US 10-year bonds dropped by 52 points. US economic data showed that the weakness in the manufacturing sector could be spreading to other areas of the economy but, so far, the strength of the labour market and rising wages continue to outweigh trade and recession concerns. In the UK, Boris Johnson's decision to prorogue parliament in a bid to force through a No-Deal Brexit caused further political tensions. Sterling was flat against the US dollar.

# Performance Since Inception (01/07/2014)<sup>3</sup>



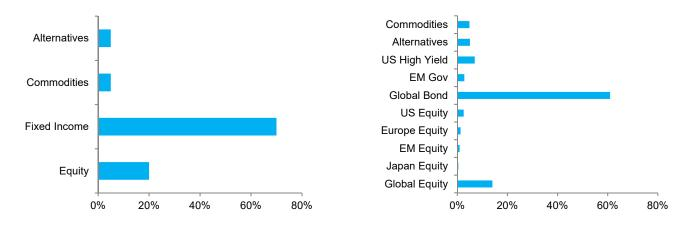


#### Sample Holdings

TER (%)	Weight (%)
0.35	1.3
0.56	2.1
0.30	4.9
0.68	7.0
0.10	30.6
	45.9
	0.35 0.56 0.30 0.68

#### Strategic Asset Allocation

#### Fund Allocation



### Important Notice

This document has been created for information purposes only and has been compiled from sources believed to be reliable. None of Credo, its directors, officers or employees accepts liability for any loss arising from the use hereof or reliance hereon or for any act or omission by any such person, or makes any representations as to its accuracy and completeness. This document does not constitute an offer or solicitation to invest, it is not advice or a personal recommendation nor does it take into account the particular investment objectives, financial situation or needs of individual clients and if you are interested in any of the information contained herein, it is recommended that you seek advice concerning suitability from your investment advisor. Investors are warned that past performance is not necessarily a guide to future performance, income is not guaranteed, share prices may go up or down and you may not get back the original capital invested. The value of your investment may also rise or fall due to changes in tax rates and rates of exchange if different to the currency in which you measure your wealth. Credo Capital Limited is authorised and regulated by the Financial Conduct Authority and is an Authorised Financial Services Provider; FSP No: 9757.

- (1) Performance figures are based on a notional portfolio, denominated in pound sterling, designed to track the holdings of the Credo Multi-Asset 20/80 Portfolio. Portfolio incorporates all additions and removals. Portfolio may not be fully invested at a point in time and therefore can hold a portion of assets in cash. Performance is calculated before any Credo fees (which can vary depending on the level of service) but after all underlying fund costs.
- (2) Benchmark comprised of 20% Morningstar Developed Markets NTR, 70% Bloomberg Barclays Global-Aggregate GBP Hedged, 5% Bloomberg Commodities TR, 5% GBP Cash.
- (3) Source: Bloomberg pricing as of 31/08/2019 close. All portfolio performance is calculated using Bloomberg PORT.

#### Multi-Asset Portfolio – 20/80 (USD) August 2019



#### Strategy & Objective

The Credo Multi-Asset Portfolios provide investors with diversified exposure to global assets through mutual funds and ETFs. The portfolios apply Credo's value orientated investment philosophy across asset classes with the aim of providing long term exposure to both traditional and alternative assets. The 20/80 portfolio has a strategic asset allocation consisting of 20% in equities and 80% in all other asset classes – the actual portfolio allocation at any point in time will reflect tactical positioning based on prevailing investment opportunities.

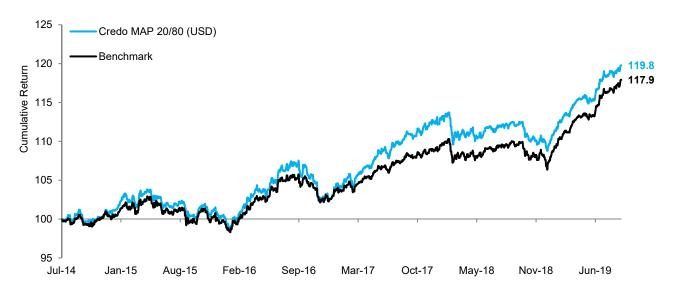
### Portfolio Performance (USD)<sup>1</sup>

		Annualised					
Return (%)	S. Inception	5 Years	3 Years	1 Year	3 Month	1 Month	YTD
Multi Asset - 20/80	3.6	3.4	3.9	6.5	3.9	0.7	9.2
Benchmark <sup>2</sup>	3.2	3.2	3.9	7.2	4.1	1.1	9.7
Relative	0.4	0.2	0.0	-0.7	-0.2	-0.4	-0.5

### Market Commentary

Global equity markets performed poorly in August, with the S&P 500, the Euro STOXX 50 and the FTSE 100 all down 1.6%, 1.1% and 4.1% respectively. Renewed escalation of trade tensions prompted profit-taking in global equity markets as investors turned to safe-haven assets. Global bond yields continued to fall, as the yield on UK and German 10-year bonds decreased by 13 and 26 points respectively, while the yield on US 10-year bonds dropped by 52 points. US economic data showed that the weakness in the manufacturing sector could be spreading to other areas of the economy but, so far, the strength of the labour market and rising wages continue to outweigh trade and recession concerns. In the UK, Boris Johnson's decision to prorogue parliament in a bid to force through a No-Deal Brexit caused further political tensions. Sterling was flat against the US dollar.

### Performance Since Inception (01/07/2014)<sup>3</sup>



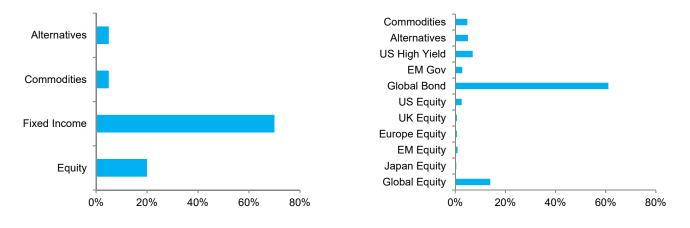


#### Sample Holdings

0.25	2.6
0.56	2.1
0.30	4.8
0.68	7.0
0.10	30.6
	47.1
	0.56 0.30 0.68

### Strategic Asset Allocation

Fund Allocation



### Important Notice

This document has been created for information purposes only and has been compiled from sources believed to be reliable. None of Credo, its directors, officers or employees accepts liability for any loss arising from the use hereof or reliance hereon or for any act or omission by any such person, or makes any representations as to its accuracy and completeness. This document does not constitute an offer or solicitation to invest, it is not advice or a personal recommendation nor does it take into account the particular investment objectives, financial situation or needs of individual clients and if you are interested in any of the information contained herein, it is recommended that you seek advice concerning suitability from your investment advisor. Investors are warned that past performance is not necessarily a guide to future performance, income is not guaranteed, share prices may go up or down and you may not get back the original capital invested. The value of your investment may also rise or fall due to changes in tax rates and rates of exchange if different to the currency in which you measure your wealth. Credo Capital Limited is authorised and regulated by the Financial Conduct Authority and is an Authorised Financial Services Provider; FSP No: 9757.

- (1) Performance figures are based on a notional portfolio, denominated in US dollar, designed to track the holdings of the Credo Multi-Asset 20/80 Portfolio. Portfolio incorporates all additions and removals. Portfolio may not be fully invested at a point in time and therefore can hold a portion of assets in cash. Performance is calculated before any Credo fees (which can vary depending on the level of service) but after all underying fund costs.
- (2) Benchmark comprised of 20% Morningstar Developed Markets NTR, 70% Bloomberg Barclays Global-Aggregate USD Hedged, 5% Bloomberg Commodities TR, 5% USD Cash.
- (3) Source: Bloomberg pricing as of 31/08/2019 close. All portfolio performance is calculated using Bloomberg PORT.