Strategy & Objective

The Credo Multi-Asset Portfolios provide investors with diversified exposure to global assets through mutual funds and ETFs. The portfolios apply Credo's value orientated investment philosophy across asset classes with the aim of providing long term exposure to both traditional and alternative assets. The 60/40 portfolio has a strategic asset allocation consisting of 60% in equities and 40% in all other asset classes – the actual portfolio allocation at any point in time will reflect tactical positioning based on prevailing investment opportunities.

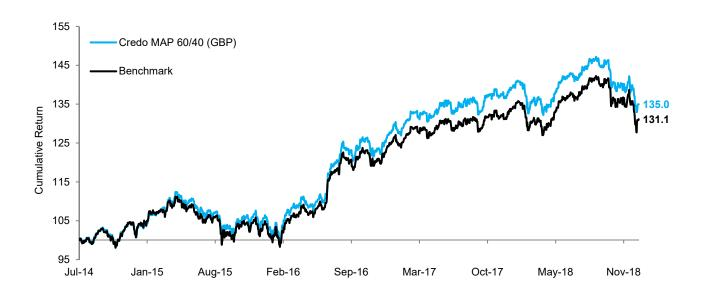
Portfolio Performance (GBP)¹

	Annualis	ed				
Return (%)	S. Inception	3 Years	1 Year	3 Month	1 Month	YTD
Multi Asset - 60/40	6.9	8.4	-3.5	-7.5	-4.1	-3.5
Benchmark ²	6.2	8.0	-2.4	-7.1	-4.6	-2.4
Relative	0.7	0.4	-1.1	-0.4	0.5	-1.1

Market Commentary

December failed to provide the Christmas rally many investors were hoping for as major global equity markets made significant losses over the month. As has been the case for much of the preceding year, the usual themes of trade wars and the US Federal Reserve Bank increasing interest rates played a significant role in the continued sell-off. The S&P 500, FTSE 100 and Nikkei 225 ended the month down 9.0%, 3.5% and 10.3% respectively. In the UK, progress with regards to Brexit was minimal with political tussles at the forefront as the government was found in contempt of Parliament, and Theresa May survived a vote of no confidence. Pound sterling reflected the Brexit stalemate as it dropped 1.2% against the euro. Oil prices continued to decline, with Brent Crude oil down 9.5% over the month as increasing supply and a weaker global outlook continued to weigh on the market. In fixed income, yields on US and UK 10-year bonds decreased 30 and 9 basis points respectively as investors migrated towards safe haven assets.

Performance Since Inception (01/07/2014)³



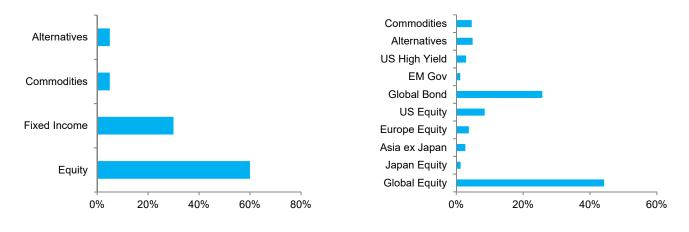


Sample Holdings

TER (%)	Weight (%)
0.35	3.8
0.56	6.0
0.30	4.8
0.68	3.0
0.10	13.6
	31.0
	0.35 0.56 0.30 0.68

Strategic Asset Allocation

Fund Allocation



Important Notice

This document has been created for information purposes only and has been compiled from sources believed to be reliable. None of Credo, its directors, officers or employees accepts liability for any loss arising from the use hereof or reliance hereon or for any act or omission by any such person, or makes any representations as to its accuracy and completeness. This document does not constitute an offer or solicitation to invest, it is not advice or a personal recommendation nor does it take into account the particular investment objectives, financial situation or needs of individual clients and if you are interested in any of the information contained herein, it is recommended that you seek advice concerning suitability from your investment advisor. Investors are warned that past performance is not necessarily a guide to future performance, income is not guaranteed, share prices may go up or down and you may not get back the original capital invested. The value of your investment may also rise or fall due to changes in tax rates and rates of exchange if different to the currency in which you measure your wealth. Credo Capital Limited is authorised and regulated by the Financial Conduct Authority and is an Authorised Financial Services Provider; FSP No: 9757.

- (1) Performance figures are based on a notional portfolio, denominated in pound sterling, designed to track the holdings of the Credo Multi-Asset 60/40 Portfolio. Portfolio incorporates all additions and removals. Portfolio may not be fully invested at a point in time and therefore can hold a portion of assets in cash. Performance is calculated before any fees (which can vary depending on the level of service).
- (2) Benchmark comprised of 60% Morningstar Developed Markets NTR, 30% Bloomberg Barclays Global-Aggregate GBP Hedged, 5% Bloomberg Commodities TR, 5% GBP Cash.
- (3) Source: Bloomberg pricing as of 31/12/2018 close. All portfolio performance is calculated using Bloomberg PORT.

Strategy & Objective

The Credo Multi-Asset Portfolios provide investors with diversified exposure to global assets through mutual funds and ETFs. The portfolios apply Credo's value orientated investment philosophy across asset classes with the aim of providing long term exposure to both traditional and alternative assets. The 60/40 portfolio has a strategic asset allocation consisting of 60% in equities and 40% in all other asset classes – the actual portfolio allocation at any point in time will reflect tactical positioning based on prevailing investment opportunities.

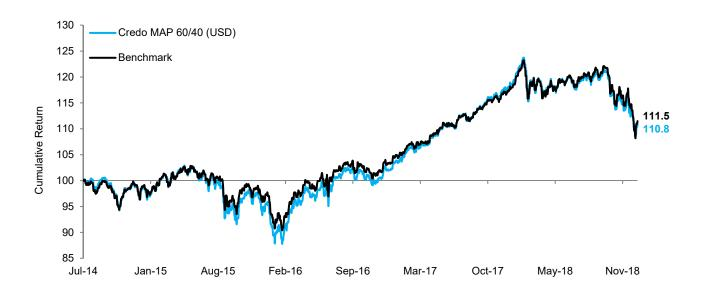
Portfolio Performance (USD)¹

	Annuali	Annualised				
Return (%)	S. Inception	3 Years	1 Year	3 Month	1 Month	YTD
Multi Asset - 60/40	2.3	5.2	-7.2	-8.4	-3.8	-7.2
Benchmark ²	2.4	4.7	-6.0	-8.4	-4.6	-6.0
Relative	-0.1	0.5	-1.2	0.0	0.8	-1.2

Market Commentary

December failed to provide the Christmas rally many investors were hoping for as major global equity markets made significant losses over the month. As has been the case for much of the preceding year, the usual themes of trade wars and the US Federal Reserve Bank increasing interest rates played a significant role in the continued sell-off. The S&P 500, FTSE 100 and Nikkei 225 ended the month down 9.0%, 3.5% and 10.3% respectively. In the UK, progress with regards to Brexit was minimal with political tussles at the forefront as the government was found in contempt of Parliament, and Theresa May survived a vote of no confidence. Pound sterling reflected the Brexit stalemate as it dropped 1.2% against the euro. Oil prices continued to decline, with Brent Crude oil down 9.5% over the month as increasing supply and a weaker global outlook continued to weigh on the market. In fixed income, yields on US and UK 10-year bonds decreased 30 and 9 basis points respectively as investors migrated towards safe haven assets.

Performance Since Inception (01/07/2014)³



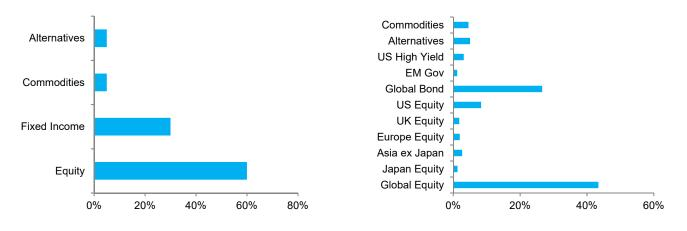


Sample Holdings

TER (%)	Weight (%)
0.25	7.9
0.56	5.8
0.30	4.7
0.68	3.2
0.10	14.1
	35.7
	0.25 0.56 0.30 0.68

Strategic Asset Allocation

Fund Allocation



Important Notice

This document has been created for information purposes only and has been compiled from sources believed to be reliable. None of Credo, its directors, officers or employees accepts liability for any loss arising from the use hereof or reliance hereon or for any act or omission by any such person, or makes any representations as to its accuracy and completeness. This document does not constitute an offer or solicitation to invest, it is not advice or a personal recommendation nor does it take into account the particular investment objectives, financial situation or needs of individual clients and if you are interested in any of the information contained herein, it is recommended that you seek advice concerning suitability from your investment advisor. Investors are warned that past performance is not necessarily a guide to future performance, income is not guaranteed, share prices may go up or down and you may not get back the original capital invested. The value of your investment may also rise or fall due to changes in tax rates and rates of exchange if different to the currency in which you measure your wealth. Credo Capital Limited is authorised and regulated by the Financial Conduct Authority and is an Authorised Financial Services Provider; FSP No: 9757.

(1) Performance figures are based on a notional portfolio, denominated in US dollar, designed to track the holdings of the Credo Multi-Asset 60/40 Portfolio. Portfolio incorporates all additions and removals. Portfolio may not be fully invested at a point in time and therefore can hold a portion of assets in cash. Performance is calculated before any fees (which can vary depending on the level of service).

(2) Benchmark comprised of 60% Morningstar Developed Markets NTR, 30% Bloomberg Barclays Global-Aggregate USD Hedged, 5% Bloomberg Commodities TR, 5% USD Cash.

(3) Source: Bloomberg pricing as of 31/12/2018 close. All portfolio performance is calculated using Bloomberg PORT.