

Strategy & Objective

The Best Ideas Portfolio is a diversified portfolio (not a fund) of global equities, which we believe to be well positioned to outperform the wider equity market over the longer term. The portfolio has a bias towards developed market, large capitalisation stocks.

Portfolio Performance (GBP)^{1,2}

		Annualised					
Return (%)	S. Inception	5 Years	3 Years	1 Year	3 Month	1 Month	YTD
Best Ideas Portfolio	11.3	10.3	7.0	7.1	-7.0	-5.2	-8.1
MSCI World	10.6	10.0	6.3	8.8	-5.0	-5.3	-5.4
Relative	0.7	0.3	0.7	-1.7	-2.0	0.1	-2.7

Risk (%)	Largest Drawdown	Volatility (Annualised)
Best Ideas Portfolio	17.3	12.2
MSCI World	19.0	12.9

Market Commentary

Global, developed equity markets made significant losses in February as the outbreak of the coronavirus restricted travel and caused serious disruptions to global supply chains. Confirmed cases in Italy increased fears which led to a large sell-off in global equities towards the end of the month. The S&P 500, FTSE 100 and Euro STOXX 50 were down 8.2%, 9.0% and 8.4% respectively. Against the backdrop of a continued weaker global economy largely due to the outbreak and increased spread of the coronavirus, Brent Crude oil was down 11.9% over the month. In fixed income, bond yields hit record lows with the prospect that Central Banks may need to provide monetary policy support. Notably, US, UK and German 10-year bond yields were all down 0.36%, 0.08% and 0.17% basis points respectively. The pound was down 2.9% against the US dollar and 2.3% against the euro.

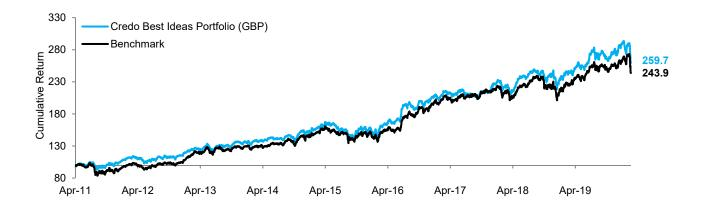
Key Contributors to Return

Alibaba's shares increased by 0.7% after recovering from the January 2020 sell-off due to the spread of the coronavirus. Frontdoor's shares declined 0.4%, outperforming the wider US market, as the company's expectations were better than feared for the level of spending in 2020, amid ongoing investment in new projects.

Key Detractors from Return

Imperial Brands' shares declined by 16.9% after the company warned that its annual profit will be affected by regulatory headwinds along with weaker than expected consumer demand. The Walt Disney Company's shares declined by 14.9% after CEO, Robert Iger, abruptly announced he will be stepping down and transitioning to Chairman, with the head of the company's parks division taking over.

Performance Since Inception (14/04/2011)²





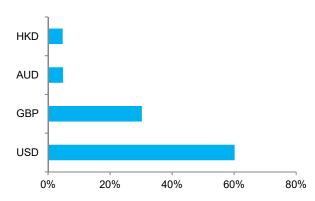
Sample Portfolio Statistics²

	Current Price	Trailing 12 Month P/E	12 Month Forward P/E	Dividend Yield
Adtalem Global Education Inc	\$30.9	11.9x	11.0x	0.0%
BP plc	396p	9.1x	9.7x	8.1%
HCA Healthcare Inc	\$127	11.9x	10.7x	1.4%
Total Portfolio Average		17.6x	14.2x	2.6%
MSCI World		18.7x	15.4x	2.6%



Information Technology Industrials Health Care Financials Energy Consumer Staples Communication Services Consumer Discretionary 0% 10% 20% 30%

Currency Allocation



Investment Philosophy

Credo's investment philosophy is based on the following tenets:

- We believe that wealth is best created and preserved through patient and disciplined investing, with a focus on the long term
- We follow a value-based approach to investing
- We seek to invest in high quality companies that are attractively priced relative to their future business prospects
- We believe that the market's short-term focus creates opportunities for those willing to concentrate on underlying business performance
- We view risk as permanent losses of capital and not in terms of short-term volatility

Important Notice

This document has been created for information purposes only and has been compiled from sources believed to be reliable. None of Credo, its directors, officers or employees accepts liability for any loss arising from the use hereof or reliance hereon or for any act or omission by any such person, or makes any representations as to its accuracy and completeness. This document does not constitute an offer or solicitation to invest, it is not advice or a personal recommendation nor does it take into account the particular investment objectives, financial situation or needs of individual clients and if you are interested in any of the information contained herein, it is recommended that you seek advice concerning suitability from your investment advisor. Investors are warned that past performance is not necessarily a guide to future performance, income is not guaranteed, share prices may go up or down and you may not get back the original capital invested. The value of your investment may also rise or fall due to changes in tax rates and rates of exchange if different to the currency in which you measure your wealth. Credo Capital Limited is authorised and regulated by the Financial Conduct Authority and is an Authorised Financial Services Provider; FSP No: 9757.

- (1) Performance figures are based on a notional portfolio, denominated in pound sterling, designed to track the holdings of the Credo Best Ideas Portfolio. Portfolio incorporates all additions and removals, rebalancing all holdings to a 5% weighting in the process. Portfolio may not be fully invested at a point in time and therefore can hold a portion of assets in cash, which is assumed to be held in the relevant reporting currency of the portfolio. Portfolio and Benchmark performance is calculated before any fees and includes reinvested dividends net of withholding tax.
- (2) Source: Bloomberg pricing as of 29/02/2020 close. All portfolio performance is calculated using Bloomberg PORT, rounded to 1 decimal place.



Strategy & Objective

The Best Ideas Portfolio is a diversified portfolio (not a fund) of global equities, which we believe to be well positioned to outperform the wider equity market over the longer term. The portfolio has a bias towards developed market, large capitalisation stocks.

Portfolio Performance (USD)^{1,2}

	1	Annualised					
Return (%)	S. Inception	5 Years	3 Years	1 Year	3 Month	1 Month	YTD
Best Ideas Portfolio	8.7	6.6	8.5	3.9	-8.0	-8.0	-11.3
MSCI World	7.6	5.9	7.2	4.6	-6.3	-8.5	-9.0
Relative	1.1	0.7	1.3	-0.7	-1.7	0.5	-2.3

Risk (%)	Largest Drawdown	Volatility (Annualised)
Best Ideas Portfolio	19.3	12.6
MSCI World	22.0	12.9

Market Commentary

Global, developed equity markets made significant losses in February as the outbreak of the coronavirus restricted travel and caused serious disruptions to global supply chains. Confirmed cases in Italy increased fears which led to a large sell-off in global equities towards the end of the month. The S&P 500, FTSE 100 and Euro STOXX 50 were down 8.2%, 9.0% and 8.4% respectively. Against the backdrop of a continued weaker global economy largely due to the outbreak and increased spread of the coronavirus, Brent Crude oil was down 11.9% over the month. In fixed income, bond yields hit record lows with the prospect that Central Banks may need to provide monetary policy support. Notably, US, UK and German 10-year bond yields were all down 0.36%, 0.08% and 0.17% basis points respectively. The pound was down 2.9% against the US dollar and 2.3% against the euro.

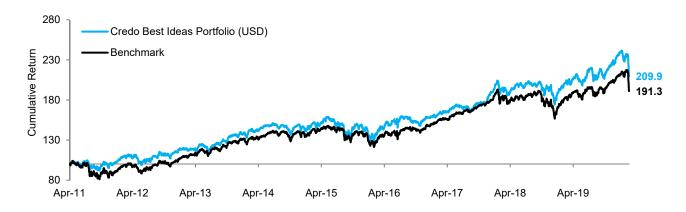
Key Contributors to Return

Alibaba's shares increased by 0.7% after recovering from the January 2020 sell-off due to the spread of the coronavirus. Frontdoor's shares declined 0.4%, outperforming the wider US market, as the company's expectations were better than feared for the level of spending in 2020, amid ongoing investment in new projects.

Key Detractors from Return

Imperial Brands' shares declined by 16.9% after the company warned that its annual profit will be affected by regulatory headwinds along with weaker than expected consumer demand. The Walt Disney Company's shares declined by 14.9% after CEO, Robert Iger, abruptly announced he will be stepping down and transitioning to Chairman, with the head of the company's parks division taking over.

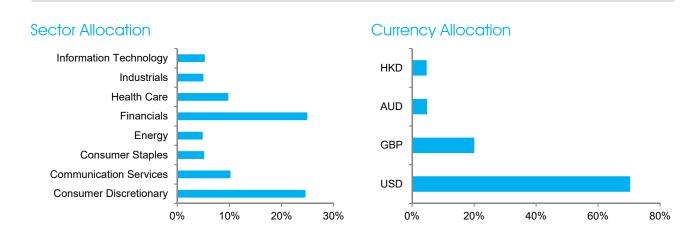
Performance Since Inception (14/04/2011)²





Sample Portfolio Statistics²

Current Price \$30.9	Trailing 12 Month P/E	12 Month Forward P/E	Dividend Yield
-	· · · · · · · · · · · · · · · · · · ·		Yield
\$30 Q	44.0	•	
Ψ00.0	11.9x	11.0x	0.0%
396p	9.1x	9.7x	8.1%
\$127	11.9x	10.7x	1.4%
	17.6x	14.2x	2.5%
	18.7x	15.4x	2.6%
	396p	396p 9.1x \$127 11.9x 17.6x	396p 9.1x 9.7x \$127 11.9x 10.7x 17.6x 14.2x



Investment Philosophy

Credo's investment philosophy is based on the following tenets:

- We believe that wealth is best created and preserved through patient and disciplined investing, with a focus on the long term
- We follow a value-based approach to investing
- We seek to invest in high quality companies that are attractively priced relative to their future business prospects
- We believe that the market's short-term focus creates opportunities for those willing to concentrate on underlying business performance
- We view risk as permanent losses of capital and not in terms of short-term volatility

Important Notice

This document has been created for information purposes only and has been compiled from sources believed to be reliable. None of Credo, its directors, officers or employees accepts liability for any loss arising from the use hereof or reliance hereon or for any act or omission by any such person, or makes any representations as to its accuracy and completeness. This document does not constitute an offer or solicitation to invest, it is not advice or a personal recommendation nor does it take into account the particular investment objectives, financial situation or needs of individual clients and if you are interested in any of the information contained herein, it is recommended that you seek advice concerning suitability from your investment advisor. Investors are warned that past performance is not necessarily a guide to future performance, income is not guaranteed, share prices may go up or down and you may not get back the original capital invested. The value of your investment may also rise or fall due to changes in tax rates and rates of exchange if different to the currency in which you measure your wealth. Credo Capital Limited is authorised and regulated by the Financial Conduct Authority and is an Authorised Financial Services Provider; FSP No: 9757.

- (1) Performance figures are based on a notional portfolio, denominated in US dollar, designed to track the holdings of the Credo Best Ideas Portfolio. Portfolio incorporates all additions and removals, rebalancing all holding to a 5% weighting in the process. Portfolio may not be fully invested at a point in time and therefore can hold a portion of assets in cash, which is assumed to be held in the relevant reporting currency of the portfolio. Portfolio and Benchmark performance is calculated before any fees and includes reinvested dividends net of withholding tax.
- (2) Source: Bloomberg pricing as of 29/02/2020 close. All portfolio performance is calculated using Bloomberg PORT, rounded to 1 decimal