Strategy & Objective

The Best Ideas Portfolio is a diversified portfolio (not a fund) of global equities, which we believe to be well positioned to outperform the wider equity market over the longer term. The portfolio has a bias towards developed market, large capitalisation stocks.

Portfolio Performance (GBP)^{1,2}

		Annualised					
Return (%)	S. Inception	5 Years	3 Years	1 Year	3 Month	1 Month	YTD
Best Ideas Portfolio	9.5	7.1	2.1	-8.2	-20.2	-13.1	-20.2
MSCI World	9.1	7.0	2.3	-6.1	-15.5	-10.7	-15.5
Relative	0.4	0.1	-0.2	-2.1	-4.7	-2.4	-4.7
Risk (%)	Largest Drawdown					Volatility (A	nnualised)
Best Ideas Portfolio			30.4				14.2
MSCI World			26.2				14.8

Market Commentary

In February we reported that equity markets made significant losses following the spread of the coronavirus across the globe. March followed a similar pattern, although this was more pronounced as containment measures brought large parts of the global economy to a standstill, with many countries imposing lockdowns. The S&P 500, Euro STOXX 50, FTSE 100 and Nikkei 225 were all down 12.4%, 16.2%, 13.4% and 9.8% respectively. Coronavirus fears also disturbed the alliance between OPEC and Russia, pushing oil prices to their worst one-day drop in thirty years. As a result, Brent Crude oil fell 43.2% over the month. Further, central banks across the globe cut interest rates and restarted quantitative easing programs in order to keep borrowing costs low, improve liquidity and protect their economies from the effects of the coronavirus. US and UK 10-year bonds decreased by 48 and 9 basis points respectively. The pound was down 3.3% against the US dollar and 2.8% against the euro.

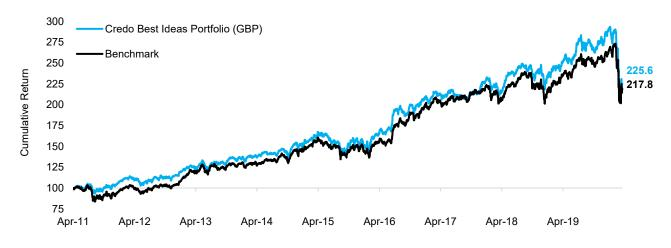
Key Contributors to Return

Microsoft's shares declined by 2.7%, outperforming the S&P 500 Index by 10%, after the company saw a sharp spike in usage of its collaboration and cloud-based services as more people worked from home. Cigna's shares declined 3.1% after Joe Biden became the frontrunner for the Democratic presidential nomination, alleviating the risk of Medicare-for-All becoming a reality.

Key Detractors from Return

Wells Fargo's shares declined by 29.7%, along with the entire banking sector, after the US Federal Reserve Bank cut interest rates to near 0% and credit markets collapsed. Arch Capital's shares declined by 29.6%, reflecting investor concerns over the mortgage insurance part of the business and possible business disruption.



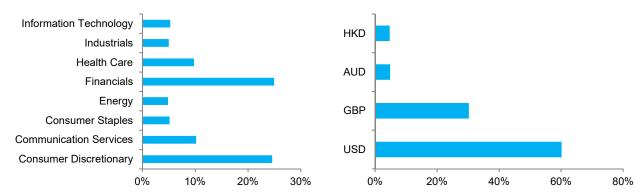


Best Ideas Portfolio (GBP) March 2020



Sample Portfolio Statistics²

	Current Price	Trailing 12 Month P/E	12 Month Forward P/E	Dividend Yield
Adtalem Global Education Inc	\$26.8	10.4x	9.4x	0.0%
BP plc	344p	7.7x	16.6x	9.3%
HCA Healthcare Inc	\$89.9	8.5x	7.6x	1.9%
Total Portfolio Average		14.3x	13.1x	2.8%
MSCI World		16.3x	14.6x	3.0%



Currency Allocation

Sector Allocation

Investment Philosophy

Credo's investment philosophy is based on the following tenets:

- · We believe that wealth is best created and preserved through patient and disciplined investing, with a focus on the long term
- We follow a value-based approach to investing
- · We seek to invest in high quality companies that are attractively priced relative to their future business prospects
- · We believe that the market's short-term focus creates opportunities for those willing to concentrate on underlying business performance
- · We view risk as permanent losses of capital and not in terms of short-term volatility

Important Notice

This document has been created for information purposes only and has been compiled from sources believed to be reliable. None of Credo, its directors, officers or employees accepts liability for any loss arising from the use hereof or reliance hereon or for any act or omission by any such person, or makes any representations as to its accuracy and completeness. This document does not constitute an offer or solicitation to invest, it is not advice or a personal recommendation nor does it take into account the particular investment objectives, financial situation or needs of individual clients and if you are interested in any of the information contained herein, it is recommended that you seek advice concerning suitability from your investment advisor. Investors are warned that past performance is not necessarily a guide to future performance, income is not guaranteed, share prices may go up or down and you may not get back the original capital invested. The value of your investment may also rise or fall due to changes in tax rates and rates of exchange if different to the currency in which you measure your wealth. Credo Capital Limited is authorised and regulated by the Financial Conduct Authority and is an Authorised Financial Services Provider; FSP No: 9757.

- (1) Performance figures are based on a notional portfolio, denominated in pound sterling, designed to track the holdings of the Credo Best Ideas Portfolio. Portfolio incorporates all additions and removals, rebalancing all holdings to a 5% weighting in the process. Portfolio may not be fully invested at a point in time and therefore can hold a portion of assets in cash, which is assumed to be held in the relevant reporting currency of the portfolio. Portfolio and Benchmark performance is calculated before any fees and includes reinvested dividends net of withholding tax.
- (2) Source: Bloomberg pricing as of 31/03/2020 close. All portfolio performance is calculated using Bloomberg PORT, rounded to 1 decimal place.

Strategy & Objective

The Best Ideas Portfolio is a diversified portfolio (not a fund) of global equities, which we believe to be well positioned to outperform the wider equity market over the longer term. The portfolio has a bias towards developed market, large capitalisation stocks.

Portfolio Performance (USD)^{1,2}

		Annualised					
Return (%)	S. Inception	5 Years	3 Years	1 Year	3 Month	1 Month	YTD
Best Ideas Portfolio	6.6	3.8	2.3	-11.4	-24.8	-15.3	-24.8
MSCI World	5.8	3.2	1.9	-10.4	-21.1	-13.2	-21.1
Relative	0.8	0.6	0.4	-1.0	-3.7	-2.1	-3.7

Largest Drawdown	Volatility (Annualised)	
37.1	14.6	
34.0	14.8	
	37.1	

Market Commentary

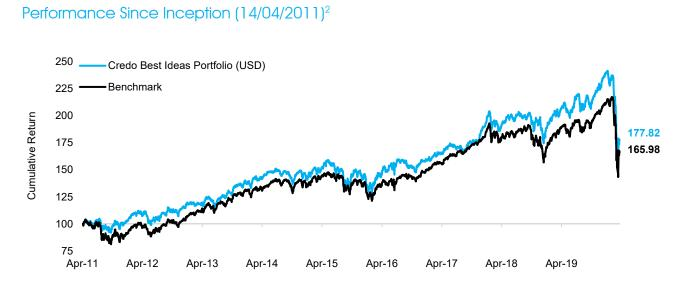
In February we reported that equity markets made significant losses following the spread of the coronavirus across the globe. March followed a similar pattern, although this was more pronounced as containment measures brought large parts of the global economy to a standstill, with many countries imposing lockdowns. The S&P 500, Euro STOXX 50, FTSE 100 and Nikkei 225 were all down 12.4%, 16.2%, 13.4% and 9.8% respectively. Coronavirus fears also disturbed the alliance between OPEC and Russia, pushing oil prices to their worst one-day drop in thirty years. As a result, Brent Crude oil fell 43.2% over the month. Further, central banks across the globe cut interest rates and restarted quantitative easing programs in order to keep borrowing costs low, improve liquidity and protect their economies from the effects of the coronavirus. US and UK 10-year bonds decreased by 48 and 9 basis points respectively. The pound was down 3.3% against the US dollar and 2.8% against the euro.

Key Contributors to Return

Microsoft's shares declined by 2.7%, outperforming the S&P 500 Index by 10%, after the company saw a sharp spike in usage of its collaboration and cloud-based services as more people worked from home. Cigna's shares declined 3.1% after Joe Biden became the frontrunner for the Democratic presidential nomination, alleviating the risk of Medicare-for-All becoming a reality.

Key Detractors from Return

Wells Fargo's shares declined by 29.7%, along with the entire banking sector, after the US Federal Reserve Bank cut interest rates to near 0% and credit markets collapsed. Arch Capital's shares declined by 29.6%, reflecting investor concerns over the mortgage insurance part of the business and possible business disruption.

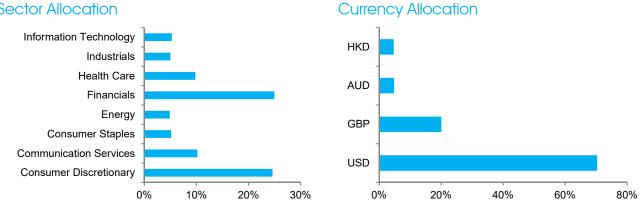


Best Ideas Portfolio (USD) March 2020



Sample Portfolio Statistics²

	Current	Trailing	12 Month	Dividend
	Price	12 Month P/E	Forward P/E	Yield
				Tielu
Adtalem Global Education Inc	\$26.8	10.4x	9.4x	0.0%
BP plc	344p	7.7x	16.6x	9.3%
HCA Healthcare Inc	\$89.9	8.5x	7.6x	1.9%
Total Portfolio Average		14.3x	13.1x	2.8%
MSCI World		16.3x	14.6x	3.0%



Sector Allocation

Investment Philosophy

Credo's investment philosophy is based on the following tenets:

- · We believe that wealth is best created and preserved through patient and disciplined investing, with a focus on the long term
- We follow a value-based approach to investing
- · We seek to invest in high quality companies that are attractively priced relative to their future business prospects
- · We believe that the market's short-term focus creates opportunities for those willing to concentrate on underlying business performance
- · We view risk as permanent losses of capital and not in terms of short-term volatility

Important Notice

This document has been created for information purposes only and has been compiled from sources believed to be reliable. None of Credo, its directors, officers or employees accepts liability for any loss arising from the use hereof or reliance hereon or for any act or omission by any such person, or makes any representations as to its accuracy and completeness. This document does not constitute an offer or solicitation to invest, it is not advice or a personal recommendation nor does it take into account the particular investment objectives, financial situation or needs of individual clients and if you are interested in any of the information contained herein, it is recommended that you seek advice concerning suitability from your investment advisor. Investors are warned that past performance is not necessarily a guide to future performance, income is not guaranteed, share prices may go up or down and you may not get back the original capital invested. The value of your investment may also rise or fall due to changes in tax rates and rates of exchange if different to the currency in which you measure your wealth. Credo Capital Limited is authorised and regulated by the Financial Conduct Authority and is an Authorised Financial Services Provider; FSP No: 9757.

- (1) Performance figures are based on a notional portfolio, denominated in US dollar, designed to track the holdings of the Credo Best Ideas Portfolio. Portfolio incorporates all additions and removals, rebalancing all holding to a 5% weighting in the process. Portfolio may not be fully invested at a point in time and therefore can hold a portion of assets in cash, which is assumed to be held in the relevant reporting currency of the portfolio. Portfolio and Benchmark performance is calculated before any fees and includes reinvested dividends net of withholding tax.
- (2) Source: Bloomberg pricing as of 31/03/2020 close. All portfolio performance is calculated using Bloomberg PORT, rounded to 1 decimal place.