Dividend Growth Portfolio (GBP)

August 2018



Strategy & Objective

The Dividend Growth Portfolio is a diversified portfolio (not a fund) of global equities, which we believe to be well positioned to outperform the wider equity market over the longer term. The portfolio has a bias towards developed market, large capitalisation stocks.

Portfolio Performance (GBP)^{1,2}

		Annualised					
Return (%)	S. Inception	5 Years	3 Years	1 Year	3 Month	1 Month	YTD
Dividend Growth Portfolio	15.2	13.8	17.9	11.8	3.0	0.2	8.4
MSCI World	15.4	14.2	18.4	12.5	7.0	2.5	9.4
Relative	-0.2	-0.4	-0.5	-0.7	-4.0	-2.3	-1.0

Risk (%)	Largest Drawdown	Volatility (Annualised)	
Dividend Growth Portfolio	11.2	11.3	
MSCI World	16.2	11.9	

Market Commentary

August commenced as expected, with the second UK interest rate hike in a decade as the Bank of England increased the base rate to 0.75%. Most equity markets retreated during the month as increased uncertainty and volatility in emerging markets, most notably in Argentina and Turkey, had global reverberations: the FTSE 100, Euro STOXX 50 and Hang Seng were all down 3.3%, 3.7% and 2.1% respectively. US equity markets were an exception, as particularly strong US macroeconomic data, including a stronger than expected GDP figure of 4.2%, saw the S&P 500 increase 3.3% and the NASDAQ increase 5.9%. US economic outperformance spurred the rise in the dollar, leading to a 1.3% rise against sterling and a 0.8% rise against the euro. Investors seemed nervous over the new Italian government's budget plans, causing the yield on 10-year Italian bonds to rise 52 basis points over the month. Elsewhere in the bond markets, UK 10-year yields finished the period on 1.4% and US 10-year yields on 2.9%.

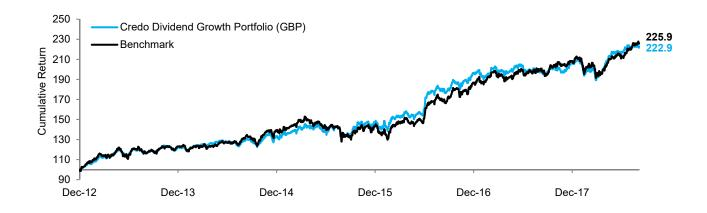
Key Contributors to Return

Whitbread's shares increased by 17.4%, after the company announced the sale of its Costa business to Coca-Cola. Nielsen's shares increased by 11.8% after news that activist investor, Elliott Management, had taken a c.8% stake in the company.

Key Detractors from Return

Paddy Power Betfair's shares declined by 14.8% after weak second quarter results, impacted by aggressive horse race pricing by competitors. Las Vegas Sands' shares declined by 9.0%, after the publication of weak Macau gaming numbers.

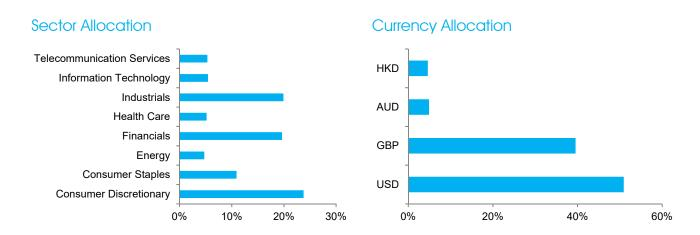
Performance Since Inception (28/12/2012)²





Sample Portfolio Statistics²

	Current Price	Trailing 12 Month P/E	12 Month Forward P/E	Dividend Yield
Imperial Brands plc	2744p	18.2x	10.1x	6.4%
Nielsen Holdings plc	\$26	15.4x	13.8x	5.4%
Wells Fargo & Co	\$58.5	15.2x	11.9x	2.9%
Total Portfolio Average		17.5x	14.8x	3.2%
MSCI World		18.7x	15.5x	2.4%



Investment Philosophy

Credo's investment philosophy is based on the following tenets:

- We believe wealth is created and preserved by following a patient and disciplined investment strategy that is focused on the long-term.
- We follow a value-based approach to investing.
- We strive to identify matters of strategic importance and focus on methodologies that have proven to be robust through a variety of
 market cycles, rather than fixating on short-term news-flow and forecasts.
- We aim to minimise turnover in our portfolios and apply our minds when considering transaction size in an attempt to limit transaction costs.
- We view risk as permanent losses of capital and not in terms of short-term volatility.

Important Notice

This document has been created for information purposes only and has been compiled from sources believed to be reliable. None of Credo, its directors, officers or employees accepts liability for any loss arising from the use hereof or reliance hereon or for any act or omission by any such person, or makes any representations as to its accuracy and completeness. This document does not constitute an offer or solicitation to invest, it is not advice or a personal recommendation nor does it take into account the particular investment objectives, financial situation or needs of individual clients and if you are interested in any of the information contained herein, it is recommended that you seek advice concerning suitability from your investment advisor. Investors are warned that past performance is not necessarily a guide to future performance, income is not guaranteed, share prices may go up or down and you may not get back the original capital invested. The value of your investment may also rise or fall due to changes in tax rates and rates of exchange if different to the currency in which you measure your wealth. Credo Capital Limited is authorised and regulated by the Financial Conduct Authority and is an Authorised Financial Services Provider; FSP No: 9757.

⁽¹⁾ Performance figures are based on a notional portfolio, denominated in pound sterling, designed to track the holdings of the Credo Dividend Growth Portfolio. Portfolio incorporates all additions and removals, rebalancing all holding to a 5% weighting in the process. Portfolio may not be fully invested at a point in time and therefore can hold a portion of assets in cash, which is assumed to be held in the relevant reporting currency of the portfolio. Portfolio and Benchmark performance is calculated before any fees and includes reinvested dividends net of withholding tax.

⁽²⁾ Source: Bloomberg pricing as of 31/08/2018 close. All portfolio performance is calculated using Bloomberg PORT, rounded to 1 decimal place.

Dividend Growth Portfolio (USD)

August 2018



Strategy & Objective

The Dividend Growth Portfolio is a diversified portfolio (not a fund) of global equities, which we believe to be well positioned to outperform the wider equity market over the longer term. The portfolio has a bias towards developed market, large capitalisation stocks.

Portfolio Performance (USD)^{1,2}

		Annualised					
Return (%)	S. Inception	5 Years	3 Years	1 Year	3 Month	1 Month	YTD
Dividend Growth Portfolio	10.9	9.9	11.8	12.4	0.4	-1.1	3.9
MSCI World	11.1	10.2	11.9	13.1	4.3	1.2	4.8
Relative	-0.2	-0.3	-0.1	-0.7	-3.9	-2.3	-0.9

Risk (%)	Largest Drawdown	Volatility (Annualised)
Dividend Growth Portfolio	11.6	11.1
MSCI World	17.9	10.6

Market Commentary

August commenced as expected, with the second UK interest rate hike in a decade as the Bank of England increased the base rate to 0.75%. Most equity markets retreated during the month as increased uncertainty and volatility in emerging markets, most notably in Argentina and Turkey, had global reverberations: the FTSE 100, Euro STOXX 50 and Hang Seng were all down 3.3%, 3.7% and 2.1% respectively. US equity markets were an exception, as particularly strong US macroeconomic data, including a stronger than expected GDP figure of 4.2%, saw the S&P 500 increase 3.3% and the NASDAQ increase 5.9%. US economic outperformance spurred the rise in the dollar, leading to a 1.3% rise against sterling and a 0.8% rise against the euro. Investors seemed nervous over the new Italian government's budget plans, causing the yield on 10-year Italian bonds to rise 52 basis points over the month. Elsewhere in the bond markets, UK 10-year yields finished the period on 1.4% and US 10-year yields on 2.9%.

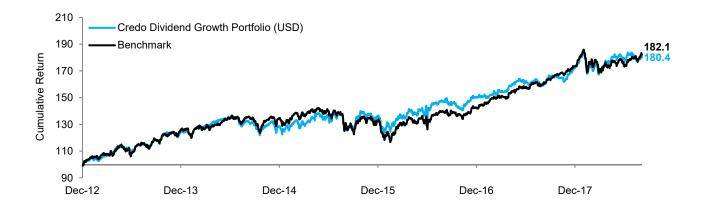
Key Contributors to Return

Whitbread's shares increased by 17.4%, after the company announced the sale of its Costa business to Coca-Cola. Nielsen's shares increased by 11.8% after news that activist investor, Elliott Management, had taken a c.8% stake in the company.

Key Detractors from Return

Paddy Power Betfair's shares declined by 14.8% after weak second quarter results, impacted by aggressive horse race pricing by competitors. Las Vegas Sands' shares declined by 9.0%, after the publication of weak Macau gaming numbers.

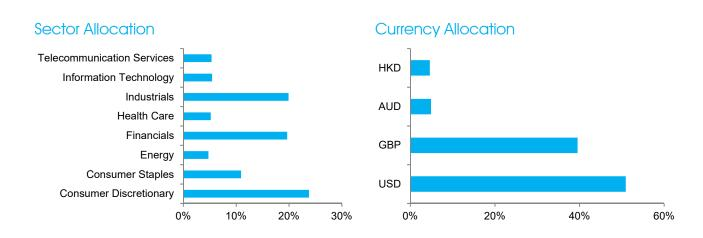
Performance Since Inception (28/12/2012)²





Sample Portfolio Statistics²

	Current Price	Trailing 12 Month P/E	12 Month Forward P/E	Dividend Yield
Imperial Brands plc	2744p	18.2x	10.1x	6.4%
Nielsen Holdings plc	\$26	15.4x	13.8x	5.4%
Wells Fargo & Co	\$58.5	15.2x	11.9x	2.9%
Total Portfolio Average		17.5x	14.8x	3.2%
MSCI World		18.7x	15.5x	2.4%



Investment Philosophy

Credo's investment philosophy is based on the following tenets:

- We believe wealth is created and preserved by following a patient and disciplined investment strategy that is focused on the long-term.
- We follow a value-based approach to investing.
- We strive to identify matters of strategic importance and focus on methodologies that have proven to be robust through a variety of market cycles, rather than fixating on short-term news-flow and forecasts.
- We aim to minimise turnover in our portfolios and apply our minds when considering transaction size in an attempt to limit transaction costs.
- We view risk as permanent losses of capital and not in terms of short-term volatility.

Important Notice

This document has been created for information purposes only and has been compiled from sources believed to be reliable. None of Credo, its directors, officers or employees accepts liability for any loss arising from the use hereof or reliance hereon or for any act or omission by any such person, or makes any representations as to its accuracy and completeness. This document does not constitute an offer or solicitation to invest, it is not advice or a personal recommendation nor does it take into account the particular investment objectives, financial situation or needs of individual clients and if you are interested in any of the information contained herein, it is recommended that you seek advice concerning suitability from your investment advisor. Investors are warned that past performance is not necessarily a guide to future performance, income is not guaranteed, share prices may go up or down and you may not get back the original capital invested. The value of your investment may also rise or fall due to changes in tax rates and rates of exchange if different to the currency in which you measure your wealth. Credo Capital Limited is authorised and regulated by the Financial Conduct Authority and is an Authorised Financial Services Provider; FSP No: 9757.

- (1) Performance figures are based on a notional portfolio, denominated in US dollar, designed to track the holdings of the Credo Dividend Growth Portfolio. Portfolio incorporates all additions and removals, rebalancing all holding to a 5% weighting in the process. Portfolio may not be fully invested at a point in time and therefore can hold a portion of assets in cash, which is assumed to be held in the relevant reporting currency of the portfolio. Portfolio and Benchmark performance is calculated before any fees and includes reinvested dividends net of withholding tax.
- (2) Source: Bloomberg pricing as of 31/08/2018 close. All portfolio performance is calculated using Bloomberg PORT, rounded to 1 decimal place.