# Dividend Growth Portfolio (GBP)





## Strategy & Objective

The Dividend Growth Portfolio is a diversified portfolio (not a fund) of global equities, which we believe to be well positioned to outperform the wider equity market over the longer term. The portfolio has a bias towards developed market, large capitalisation stocks.

## Portfolio Performance (GBP)<sup>1,2</sup>

		Annualised					
Return (%)	S. Inception	5 Years	3 Years	1 Year	3 Month	1 Month	YTD
Dividend Growth Portfolio	14.1	12.8	14.7	11.9	9.3	4.3	12.9
MSCI World	13.8	13.0	15.7	12.4	8.7	3.2	13.8
Relative	0.3	-0.2	-1.0	-0.5	0.6	1.1	-0.9

Risk (%)	Largest Drawdown	Volatility (Annualised)
Dividend Growth Portfolio	11.9	11.4
MSCI World	16.2	12.2

### Market Commentary

Developed equity markets continued to rally in April, following on from a strong first quarter. The S&P 500, FTSE 100, Euro STOXX 50 and Nikkei 225 were all up 4.0%, 2.3%, 5.5% and 5.0% respectively. The environment during this time was characterised by accommodative central banks, strong US earnings, recovering Chinese growth and an improvement in US/China trade negotiations. With regards to Brexit, the EU granted the UK a flexible Brexit extension until 31 October 2019, delaying the threat of a no-deal Brexit; the pound sterling was unchanged against both the euro and US dollar. Brent crude oil was up 7.4% over the month as Trump decided not to renew waivers on US sanctions granted to some countries. In the fixed income market, the yield on US, UK and Germany 10-year bonds all increased 10, 19 and 8 basis points respectively.

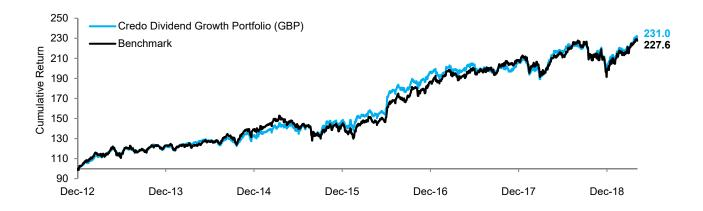
### **Key Contributors to Return**

Crown Resorts' shares increased by 15.5% after news of a potential bid from Wynn Resorts broke; although the bid was retracted, rumours of a potential sale of the company have persisted. Prudential's shares increased by 12.9%, reacting positively to stronger economic data from China and the release of several broker reports covering the up-coming de-merger.

### **Key Detractors from Return**

Imperial Brands' shares declined by 7.2% after news of a potential Senate Bill in the US to increase the minimum legal age to buy tobacco prompted several retailers to voluntarily adopt the proposal. Verizon's shares declined by 2.6% after reporting first quarter results with slightly weaker subscriber numbers.

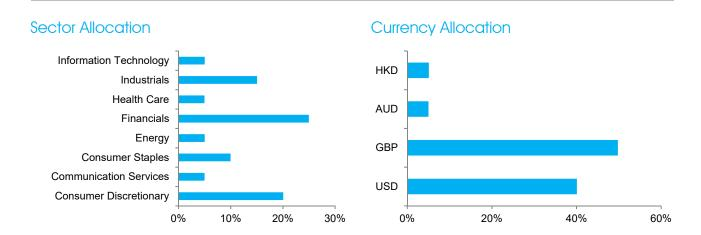
## Performance Since Inception (28/12/2012)<sup>2</sup>





## Sample Portfolio Statistics<sup>2</sup>

	Current Price	Trailing 12 Month P/E	12 Month Forward P/E	Dividend Yield
lg Group Holdings plc	509.8p	8.9x	11.1x	9.1%
Microsoft Corp	\$130.6	30.0x	26.1x	1.4%
Wells Fargo & Co	\$48.4	11.4x	10.0x	3.7%
Total Portfolio Average		16.6x	14.5x	3.4%
MSCI World		17.9x	15.6x	2.5%



### Investment Philosophy

Credo's investment philosophy is based on the following tenets:

- We believe wealth is created and preserved by following a patient and disciplined investment strategy that is focused on the long-term.
- We follow a value-based approach to investing.
- We strive to identify matters of strategic importance and focus on methodologies that have proven to be robust through a variety of
  market cycles, rather than fixating on short-term news-flow and forecasts.
- We aim to minimise turnover in our portfolios and apply our minds when considering transaction size in an attempt to limit transaction costs.
- We view risk as permanent losses of capital and not in terms of short-term volatility.

### Important Notice

This document has been created for information purposes only and has been compiled from sources believed to be reliable. None of Credo, its directors, officers or employees accepts liability for any loss arising from the use hereof or reliance hereon or for any act or omission by any such person, or makes any representations as to its accuracy and completeness. This document does not constitute an offer or solicitation to invest, it is not advice or a personal recommendation nor does it take into account the particular investment objectives, financial situation or needs of individual clients and if you are interested in any of the information contained herein, it is recommended that you seek advice concerning suitability from your investment advisor. Investors are warned that past performance is not necessarily a guide to future performance, income is not guaranteed, share prices may go up or down and you may not get back the original capital invested. The value of your investment may also rise or fall due to changes in tax rates and rates of exchange if different to the currency in which you measure your wealth. Credo Capital Limited is authorised and regulated by the Financial Conduct Authority and is an Authorised Financial Services Provider; FSP No: 9757.

- (1) Performance figures are based on a notional portfolio, denominated in pound sterling, designed to track the holdings of the Credo Dividend Growth Portfolio. Portfolio incorporates all additions and removals, rebalancing all holding to a 5% weighting in the process. Portfolio may not be fully invested at a point in time and therefore can hold a portion of assets in cash, which is assumed to be held in the relevant reporting currency of the portfolio. Portfolio and Benchmark performance is calculated before any fees and includes reinvested dividends net of withholding tax.
- (2) Source: Bloomberg pricing as of 30/04/2019 close. All portfolio performance is calculated using Bloomberg PORT, rounded to 1 decimal place.

## Dividend Growth Portfolio (USD)





## Strategy & Objective

The Dividend Growth Portfolio is a diversified portfolio (not a fund) of global equities, which we believe to be well positioned to outperform the wider equity market over the longer term. The portfolio has a bias towards developed market, large capitalisation stocks.

## Portfolio Performance (USD)<sup>1,2</sup>

		Annualised					
Return (%)	S. Inception	5 Years	3 Years	1 Year	3 Month	1 Month	YTD
Dividend Growth Portfolio	10.5	7.3	10.6	5.9	8.6	4.7	15.2
MSCI World	10.2	7.3	11.4	6.5	8.1	3.5	16.5
Relative	0.3	0.0	-0.8	-0.6	0.5	1.2	-1.3

Risk (%)	Largest Drawdown	Volatility (Annualised)
Dividend Growth Portfolio	14.3	11.1
MSCI World	18.7	11.0

### Market Commentary

Developed equity markets continued to rally in April, following on from a strong first quarter. The S&P 500, FTSE 100, Euro STOXX 50 and Nikkei 225 were all up 4.0%, 2.3%, 5.5% and 5.0% respectively. The environment during this time was characterised by accommodative central banks, strong US earnings, recovering Chinese growth and an improvement in US/China trade negotiations. With regards to Brexit, the EU granted the UK a flexible Brexit extension until 31 October 2019, delaying the threat of a no-deal Brexit; the pound sterling was unchanged against both the euro and US dollar. Brent crude oil was up 7.4% over the month as Trump decided not to renew waivers on US sanctions granted to some countries. In the fixed income market, the yield on US, UK and Germany 10-year bonds all increased 10, 19 and 8 basis points respectively.

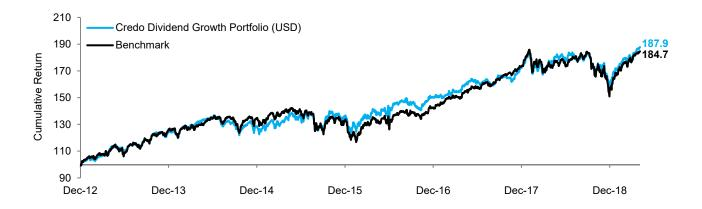
### Key Contributors to Return

Crown Resorts' shares increased by 15.5% after news of a potential bid from Wynn Resorts broke; although the bid was retracted, rumours of a potential sale of the company have persisted. Prudential's shares increased by 12.9%, reacting positively to stronger economic data from China and the release of several broker reports covering the up-coming de-merger.

### **Key Detractors from Return**

Imperial Brands' shares declined by 7.2% after news of a potential Senate Bill in the US to increase the minimum legal age to buy tobacco prompted several retailers to voluntarily adopt the proposal. Verizon's shares declined by 2.6% after reporting first quarter results with slightly weaker subscriber numbers.

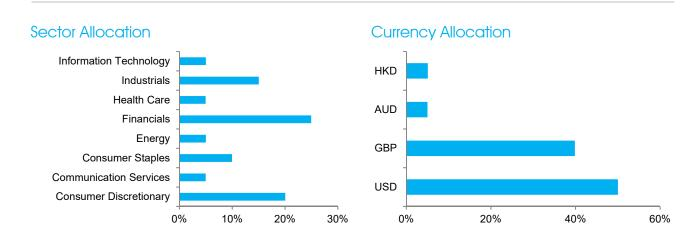
## Performance Since Inception (28/12/2012)<sup>2</sup>





## Sample Portfolio Statistics<sup>2</sup>

	Current Price	Trailing 12 Month P/E	12 Month Forward P/E	Dividend Yield
lg Group Holdings plc	509.8p	8.9x	11.1x	9.1%
Microsoft Corp	\$130.6	30.0x	26.1x	1.4%
Wells Fargo & Co	\$48.4	11.4x	10.0x	3.7%
Total Portfolio Average		16.6x	14.5x	3.4%
MSCI World		17.9x	15.6x	2.5%



### Investment Philosophy

Credo's investment philosophy is based on the following tenets:

- We believe wealth is created and preserved by following a patient and disciplined investment strategy that is focused on the long-term.
- We follow a value-based approach to investing.
- We strive to identify matters of strategic importance and focus on methodologies that have proven to be robust through a variety of market cycles, rather than fixating on short-term news-flow and forecasts.
- We aim to minimise turnover in our portfolios and apply our minds when considering transaction size in an attempt to limit transaction costs.
- We view risk as permanent losses of capital and not in terms of short-term volatility.

### Important Notice

This document has been created for information purposes only and has been compiled from sources believed to be reliable. None of Credo, its directors, officers or employees accepts liability for any loss arising from the use hereof or reliance hereon or for any act or omission by any such person, or makes any representations as to its accuracy and completeness. This document does not constitute an offer or solicitation to invest, it is not advice or a personal recommendation nor does it take into account the particular investment objectives, financial situation or needs of individual clients and if you are interested in any of the information contained herein, it is recommended that you seek advice concerning suitability from your investment advisor. Investors are warned that past performance is not necessarily a guide to future performance, income is not guaranteed, share prices may go up or down and you may not get back the original capital invested. The value of your investment may also rise or fall due to changes in tax rates and rates of exchange if different to the currency in which you measure your wealth. Credo Capital Limited is authorised and regulated by the Financial Conduct Authority and is an Authorised Financial Services Provider; FSP No: 9757.

- (1) Performance figures are based on a notional portfolio, denominated in US dollar, designed to track the holdings of the Credo Dividend Growth Portfolio. Portfolio incorporates all additions and removals, rebalancing all holding to a 5% weighting in the process. Portfolio may not be fully invested at a point in time and therefore can hold a portion of assets in cash, which is assumed to be held in the relevant reporting currency of the portfolio. Portfolio and Benchmark performance is calculated before any fees and includes reinvested dividends net of withholding tax.
- (2) Source: Bloomberg pricing as of 30/04/2019 close. All portfolio performance is calculated using Bloomberg PORT, rounded to 1 decimal place.