Dividend Growth Portfolio (GBP)

June 2019



Strategy & Objective

The Dividend Growth Portfolio is a diversified portfolio (not a fund) of global equities, which we believe to be well positioned to outperform the wider equity market over the longer term. The portfolio has a bias towards developed market, large capitalisation stocks.

Portfolio Performance (GBP)^{1,2}

		Annualised					
Return (%)	S. Inception	5 Years	3 Years	1 Year	3 Month	1 Month	YTD
Dividend Growth Portfolio	13.8	12.8	10.6	7.0	4.9	4.9	13.6
MSCI World	14.0	13.1	13.4	10.5	6.4	6.0	17.4
Relative	-0.2	-0.3	-2.8	-3.5	-1.5	-1.1	-3.8

Risk (%)	Largest Drawdown	Volatility (Annualised)
Dividend Growth Portfolio	11.9	11.3
MSCI World	16.2	12.2

Market Commentary

June saw global equity markets make positive ground, as the S&P 500, the Euro STOXX 50 and the FTSE 100 were all up 7.0%, 6.0% and 3.9% respectively. The Fed and ECB indicated that a monetary stimulus could be on the horizon as they were faced with weakening economic data. In the UK, headlines were dominated by the Conservative leadership battle which saw 10 candidates being whittled down to just two; the favourite, Boris Johnson, and the Secretary of State, Jeremy Hunt. Against this backdrop, the pound was up 0.5% against the US dollar but down 1.3% against the euro. The yield on US, UK and German 10-year bonds all nudged lower by 12, 5 and 13 basis points respectively. Brent crude oil rose 6% over the month as tensions between the US and Iran intensified after two oil tankers were attacked in the Strait of Hormuz.

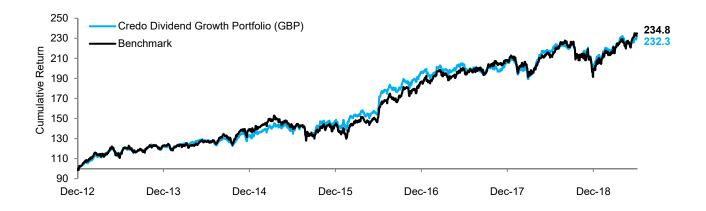
Key Contributors to Return

Merlin Entertainments' shares increased by 18.5% following the news that the company had received a £4.8bn bid from a consortium of investors led by the Lego founding family. AIA Group's shares increased by 14.4%, alongside a market-wide rally in Hong Kong stocks, after the government suspended a controversial bill that spurred large protests in the city.

Key Detractors from Return

Imperial Brands' shares declined by 3.6% after continued reports of the company losing market share within the e-cigarette category. Crown Resorts' shares declined 0.6% after Melco Resorts acquired a 20% stake in the company, making a competitive bid to acquire the whole company less likely.

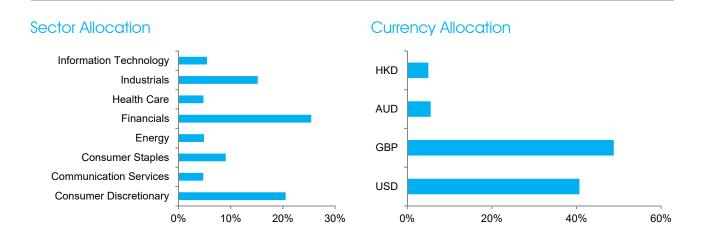
Performance Since Inception (28/12/2012)²





Sample Portfolio Statistics²

	Current Price	Trailing 12 Month P/E	12 Month Forward P/E	Dividend Yield
GlaxoSmithKline plc	1577p	14.3x	13.8x	5.1%
Microsoft Corp	\$134	30.8x	26.3x	1.4%
Verizon Communications Inc	\$57.1	11.3x	11.9x	4.2%
Total Portfolio Average		15.8x	13.8x	3.5%
MSCI World		18.3x	15.6x	2.5%



Investment Philosophy

Credo's investment philosophy is based on the following tenets:

- We believe wealth is created and preserved by following a patient and disciplined investment strategy that is focused on the long-term.
- We follow a value-based approach to investing.
- We strive to identify matters of strategic importance and focus on methodologies that have proven to be robust through a variety of
 market cycles, rather than fixating on short-term news-flow and forecasts.
- We aim to minimise turnover in our portfolios and apply our minds when considering transaction size in an attempt to limit transaction costs.
- We view risk as permanent losses of capital and not in terms of short-term volatility.

Important Notice

This document has been created for information purposes only and has been compiled from sources believed to be reliable. None of Credo, its directors, officers or employees accepts liability for any loss arising from the use hereof or reliance hereon or for any act or omission by any such person, or makes any representations as to its accuracy and completeness. This document does not constitute an offer or solicitation to invest, it is not advice or a personal recommendation nor does it take into account the particular investment objectives, financial situation or needs of individual clients and if you are interested in any of the information contained herein, it is recommended that you seek advice concerning suitability from your investment advisor. Investors are warned that past performance is not necessarily a guide to future performance, income is not guaranteed, share prices may go up or down and you may not get back the original capital invested. The value of your investment may also rise or fall due to changes in tax rates and rates of exchange if different to the currency in which you measure your wealth. Credo Capital Limited is authorised and regulated by the Financial Conduct Authority and is an Authorised Financial Services Provider; FSP No: 9757.

- (1) Performance figures are based on a notional portfolio, denominated in pound sterling, designed to track the holdings of the Credo Dividend Growth Portfolio. Portfolio incorporates all additions and removals, rebalancing all holding to a 5% weighting in the process. Portfolio may not be fully invested at a point in time and therefore can hold a portion of assets in cash, which is assumed to be held in the relevant reporting currency of the portfolio. Portfolio and Benchmark performance is calculated before any fees and includes reinvested dividends net of withholding tax.
- (2) Source: Bloomberg pricing as of 30/06/2019 close. All portfolio performance is calculated using Bloomberg PORT, rounded to 1 decimal place.

Dividend Growth Portfolio (USD)

June 2019



Strategy & Objective

The Dividend Growth Portfolio is a diversified portfolio (not a fund) of global equities, which we believe to be well positioned to outperform the wider equity market over the longer term. The portfolio has a bias towards developed market, large capitalisation stocks.

Portfolio Performance (USD)^{1,2}

		Annualised					
Return (%)	S. Inception	5 Years	3 Years	1 Year	3 Month	1 Month	YTD
Dividend Growth Portfolio	9.9	6.4	9.2	3.0	2.8	5.4	13.1
MSCI World	10.0	6.6	11.8	6.3	4.0	6.6	17.0
Relative	-0.1	-0.2	-2.6	-3.3	-1.2	-1.2	-3.9

Risk (%)	Largest Drawdown	Volatility (Annualised)
Dividend Growth Portfolio	14.3	11.1
MSCI World	18.7	11.0

Market Commentary

June saw global equity markets make positive ground, as the S&P 500, the Euro STOXX 50 and the FTSE 100 were all up 7.0%, 6.0% and 3.9% respectively. The Fed and ECB indicated that a monetary stimulus could be on the horizon as they were faced with weakening economic data. In the UK, headlines were dominated by the Conservative leadership battle which saw 10 candidates being whittled down to just two; the favourite, Boris Johnson, and the Secretary of State, Jeremy Hunt. Against this backdrop, the pound was up 0.5% against the US dollar but down 1.3% against the euro. The yield on US, UK and German 10-year bonds all nudged lower by 12, 5 and 13 basis points respectively. Brent crude oil rose 6% over the month as tensions between the US and Iran intensified after two oil tankers were attacked in the Strait of Hormuz.

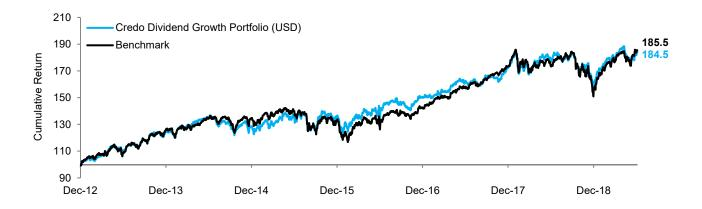
Key Contributors to Return

Merlin Entertainments' shares increased by 18.5% following the news that the company had received a £4.8bn bid from a consortium of investors led by the Lego founding family. AIA Group's shares increased by 14.4%, alongside a market-wide rally in Hong Kong stocks, after the government suspended a controversial bill that spurred large protests in the city.

Key Detractors from Return

Imperial Brands' shares declined by 3.6% after continued reports of the company losing market share within the e-cigarette category. Crown Resorts' shares declined 0.6% after Melco Resorts acquired a 20% stake in the company, making a competitive bid to acquire the whole company less likely.

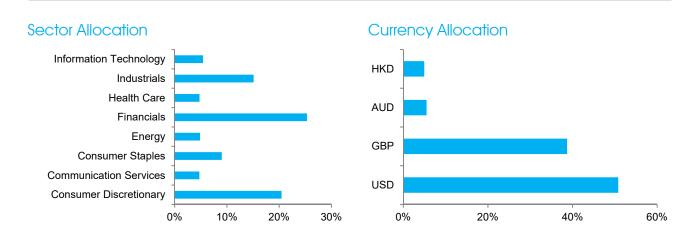
Performance Since Inception (28/12/2012)²





Sample Portfolio Statistics²

	Current Price	Trailing 12 Month P/E	12 Month Forward P/E	Dividend Yield
GlaxoSmithKline plc	1577p	14.3x	13.8x	5.1%
Microsoft Corp	\$134	30.8x	26.3x	1.4%
Verizon Communications Inc	\$57.1	11.3x	11.9x	4.2%
Total Portfolio Average		15.8x	13.8x	3.5%
MSCI World		18.3x	15.6x	2.5%



Investment Philosophy

Credo's investment philosophy is based on the following tenets:

- We believe wealth is created and preserved by following a patient and disciplined investment strategy that is focused on the long-term.
- We follow a value-based approach to investing.
- We strive to identify matters of strategic importance and focus on methodologies that have proven to be robust through a variety of market cycles, rather than fixating on short-term news-flow and forecasts.
- We aim to minimise turnover in our portfolios and apply our minds when considering transaction size in an attempt to limit transaction costs.
- We view risk as permanent losses of capital and not in terms of short-term volatility.

Important Notice

This document has been created for information purposes only and has been compiled from sources believed to be reliable. None of Credo, its directors, officers or employees accepts liability for any loss arising from the use hereof or reliance hereon or for any act or omission by any such person, or makes any representations as to its accuracy and completeness. This document does not constitute an offer or solicitation to invest, it is not advice or a personal recommendation nor does it take into account the particular investment objectives, financial situation or needs of individual clients and if you are interested in any of the information contained herein, it is recommended that you seek advice concerning suitability from your investment advisor. Investors are warned that past performance is not necessarily a guide to future performance, income is not guaranteed, share prices may go up or down and you may not get back the original capital invested. The value of your investment may also rise or fall due to changes in tax rates and rates of exchange if different to the currency in which you measure your wealth. Credo Capital Limited is authorised and regulated by the Financial Conduct Authority and is an Authorised Financial Services Provider; FSP No: 9757.

- (1) Performance figures are based on a notional portfolio, denominated in US dollar, designed to track the holdings of the Credo Dividend Growth Portfolio. Portfolio incorporates all additions and removals, rebalancing all holding to a 5% weighting in the process. Portfolio may not be fully invested at a point in time and therefore can hold a portion of assets in cash, which is assumed to be held in the relevant reporting currency of the portfolio. Portfolio and Benchmark performance is calculated before any fees and includes reinvested dividends net of withholding tax.
- (2) Source: Bloomberg pricing as of 30/06/2019 close. All portfolio performance is calculated using Bloomberg PORT, rounded to 1 decimal place.