# Dividend Growth Portfolio (GBP)

August 2019



## Strategy & Objective

The Dividend Growth Portfolio is a diversified portfolio (not a fund) of global equities, which we believe to be well positioned to outperform the wider equity market over the longer term. The portfolio has a bias towards developed market, large capitalisation stocks.

# Portfolio Performance (GBP)<sup>1,2</sup>

		Annualised					
Return (%)	S. Inception	5 Years	3 Years	1 Year	3 Month	1 Month	YTD
Dividend Growth Portfolio	13.9	13.1	10.0	7.2	7.8	-1.4	16.8
MSCI World	14.1	12.9	12.5	6.8	8.9	-1.7	20.6
Relative	-0.2	0.2	-2.5	0.4	-1.1	0.3	-3.8

Risk (%) Largest Drawdown		Volatility (Annualised	
Dividend Growth Portfolio	11.9	11.4	
MSCI World	16.2	12.3	

## Market Commentary

Global equity markets performed poorly in August, with the S&P 500, the Euro STOXX 50 and the FTSE 100 all down 1.6%, 1.1% and 4.1% respectively. Renewed escalation of trade tensions prompted profit-taking in global equity markets as investors turned to safe-haven assets. Global bond yields continued to fall, as the yield on UK and German 10-year bonds decreased by 13 and 26 points respectively, while the yield on US 10-year bonds dropped by 52 points. US economic data showed that the weakness in the manufacturing sector could be spreading to other areas of the economy but, so far, the strength of the labour market and rising wages continue to outweigh trade and recession concerns. In the UK, Boris Johnson's decision to prorogue parliament in a bid to force through a No-Deal Brexit caused further political tensions. Sterling was flat against the US dollar.

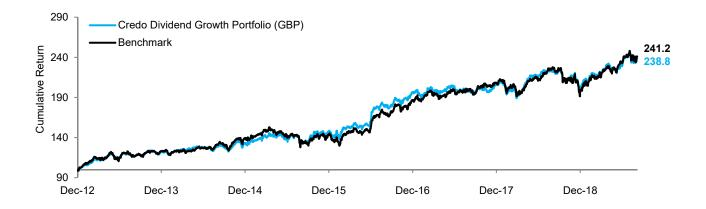
### Key Contributors to Return

PepsiCo's shares increased by 7.0%, while Verizon Communications' shares increased by 5.2%. Both outperformed the market after investors rotated into defensive stocks given recent market volatility.

### **Key Detractors from Return**

Prudential's shares declined by 18.5% alongside a fall in insurance stock indices worldwide, reflecting a challenging macroeconomic environment. The company was particularly affected due to its high exposure to Asia amidst increasingly violent protests in Hong Kong. Union Pacific's shares declined 9.6% after overall weakness in North American rail traffic was exacerbated by headwinds in coal and agricultural shipments.

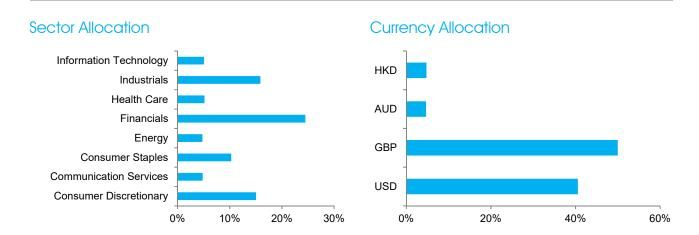
# Performance Since Inception (28/12/2012)<sup>2</sup>





## Sample Portfolio Statistics<sup>2</sup>

	Current Price	Trailing 12 Month P/E	12 Month Forward P/E	Dividend Yield
GlaxoSmithKline plc	1712p	15.0x	14.4x	4.7%
Microsoft Corp	\$137.9	28.8x	25.7x	1.3%
Verizon Communications Inc	\$58.2	11.4x	12.0x	4.1%
Total Portfolio Average		16.3x	13.8x	4.1%
MSCI World		18.2x	15.4x	2.6%



### Investment Philosophy

Credo's investment philosophy is based on the following tenets:

- We believe that wealth is best created and preserved through patient and disciplined investing, with a focus on the long term
- We follow a value-based approach to investing
- We seek to invest in high quality companies that are attractively priced relative to their future business prospects
- We believe that the market's short-term focus creates opportunities for those willing to concentrate on underlying business performance
- We view risk as permanent losses of capital and not in terms of short-term volatility

### Important Notice

This document has been created for information purposes only and has been compiled from sources believed to be reliable. None of Credo, its directors, officers or employees accepts liability for any loss arising from the use hereof or reliance hereon or for any act or omission by any such person, or makes any representations as to its accuracy and completeness. This document does not constitute an offer or solicitation to invest, it is not advice or a personal recommendation nor does it take into account the particular investment objectives, financial situation or needs of individual clients and if you are interested in any of the information contained herein, it is recommended that you seek advice concerning suitability from your investment advisor. Investors are warned that past performance is not necessarily a guide to future performance, income is not guaranteed, share prices may go up or down and you may not get back the original capital invested. The value of your investment may also rise or fall due to changes in tax rates and rates of exchange if different to the currency in which you measure your wealth. Credo Capital Limited is authorised and regulated by the Financial Conduct Authority and is an Authorised Financial Services Provider; FSP No: 9757.

- (1) Performance figures are based on a notional portfolio, denominated in pound sterling, designed to track the holdings of the Credo Dividend Growth Portfolio. Portfolio incorporates all additions and removals, rebalancing all holding to a 5% weighting in the process. Portfolio may not be fully invested at a point in time and therefore can hold a portion of assets in cash, which is assumed to be held in the relevant reporting currency of the portfolio. Portfolio and Benchmark performance is calculated before any fees and includes reinvested dividends net of withholding tax.
- (2) Source: Bloomberg pricing as of 31/08/2019 close. All portfolio performance is calculated using Bloomberg PORT, rounded to 1 decimal place.

# Dividend Growth Portfolio (USD)

August 2019



## Strategy & Objective

The Dividend Growth Portfolio is a diversified portfolio (not a fund) of global equities, which we believe to be well positioned to outperform the wider equity market over the longer term. The portfolio has a bias towards developed market, large capitalisation stocks.

# Portfolio Performance (USD)<sup>1,2</sup>

		Annualised					
Return (%)	S. Inception	5 Years	3 Years	1 Year	3 Month	1 Month	YTD
Dividend Growth Portfolio	9.5	6.6	7.6	1.4	4.5	-1.7	12.1
MSCI World	9.4	6.1	9.6	0.3	4.9	-2.0	15.2
Relative	0.1	0.5	-2.0	1.1	-0.4	0.3	-3.1

Risk (%)	Largest Drawdown	Volatility (Annualised)
Dividend Growth Portfolio	14.3	11.1
MSCI World	18.7	11.0

### **Market Commentary**

Global equity markets performed poorly in August, with the S&P 500, the Euro STOXX 50 and the FTSE 100 all down 1.6%, 1.1% and 4.1% respectively. Renewed escalation of trade tensions prompted profit-taking in global equity markets as investors turned to safe-haven assets. Global bond yields continued to fall, as the yield on UK and German 10-year bonds decreased by 13 and 26 points respectively, while the yield on US 10-year bonds dropped by 52 points. US economic data showed that the weakness in the manufacturing sector could be spreading to other areas of the economy but, so far, the strength of the labour market and rising wages continue to outweigh trade and recession concerns. In the UK, Boris Johnson's decision to prorogue parliament in a bid to force through a No-Deal Brexit caused further political tensions. Sterling was flat against the US dollar.

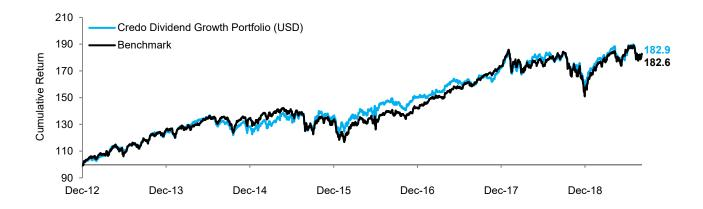
#### **Key Contributors to Return**

PepsiCo's shares increased by 7.0%, while Verizon Communications' shares increased by 5.2%. Both outperformed the market after investors rotated into defensive stocks given recent market volatility.

#### **Key Detractors from Return**

Prudential's shares declined by 18.5% alongside a fall in insurance stock indices worldwide, reflecting a challenging macroeconomic environment. The company was particularly affected due to its high exposure to Asia amidst increasingly violent protests in Hong Kong. Union Pacific's shares declined 9.6% after overall weakness in North American rail traffic was exacerbated by headwinds in coal and agricultural shipments.

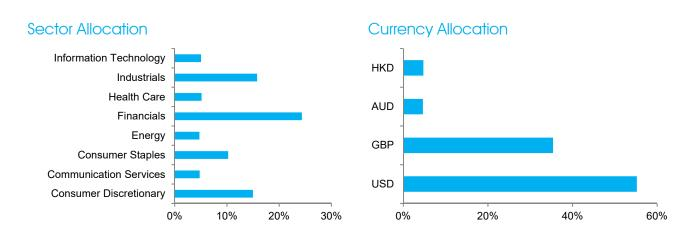
## Performance Since Inception (28/12/2012)<sup>2</sup>





## Sample Portfolio Statistics<sup>2</sup>

	Current Price	Trailing 12 Month P/E	12 Month Forward P/E	Dividend Yield
GlaxoSmithKline plc	1712p	15.0x	14.4x	4.7%
Microsoft Corp	\$137.9	28.8x	25.7x	1.3%
Verizon Communications Inc	\$58.2	11.4x	12.0x	4.1%
Total Portfolio Average		16.4x	13.9x	4.1%
MSCI World		18.2x	15.4x	2.6%



### Investment Philosophy

Credo's investment philosophy is based on the following tenets:

- We believe that wealth is best created and preserved through patient and disciplined investing, with a focus on the long term
- We follow a value-based approach to investing
- We seek to invest in high quality companies that are attractively priced relative to their future business prospects
- We believe that the market's short-term focus creates opportunities for those willing to concentrate on underlying business performance
- We view risk as permanent losses of capital and not in terms of short-term volatility

### Important Notice

This document has been created for information purposes only and has been compiled from sources believed to be reliable. None of Credo, its directors, officers or employees accepts liability for any loss arising from the use hereof or reliance hereon or for any act or omission by any such person, or makes any representations as to its accuracy and completeness. This document does not constitute an offer or solicitation to invest, it is not advice or a personal recommendation nor does it take into account the particular investment objectives, financial situation or needs of individual clients and if you are interested in any of the information contained herein, it is recommended that you seek advice concerning suitability from your investment advisor. Investors are warned that past performance is not necessarily a guide to future performance, income is not guaranteed, share prices may go up or down and you may not get back the original capital invested. The value of your investment may also rise or fall due to changes in tax rates and rates of exchange if different to the currency in which you measure your wealth. Credo Capital Limited is authorised and regulated by the Financial Conduct Authority and is an Authorised Financial Services Provider; FSP No: 9757.

- (1) Performance figures are based on a notional portfolio, denominated in US dollar, designed to track the holdings of the Credo Dividend Growth Portfolio. Portfolio incorporates all additions and removals, rebalancing all holding to a 5% weighting in the process. Portfolio may not be fully invested at a point in time and therefore can hold a portion of assets in cash, which is assumed to be held in the relevant reporting currency of the portfolio. Portfolio and Benchmark performance is calculated before any fees and includes reinvested dividends net of withholding tax.
- (2) Source: Bloomberg pricing as of 31/08/2019 close. All portfolio performance is calculated using Bloomberg PORT, rounded to 1 decimal place.